

STRAINERS





2010

CONTENTS

Table of Contents

Table of Contents		1
Service Application	IS	2
	ality	
	ities and Engineering Expertise	3
Y Type Strainers		4-19
Cast Y Strainers		4-16
	narts	
Threaded	Class 250 Cast Iron	
	Class 150, 300 Cast Bronze	
	Class 600 Carbon Steel, Stainless Steel	
	Class 1500 Chrome-Moly, Stainless Steel	
Flanged	Class 125 Cast Iron	
	Class 250 Ductile Iron	
	Class 150 Carbon Steel, Stainless Steel	
	Class 300 Carbon Steel, Stainless Steel	
	Class 600 Carbon Steel, Stainless Steel	
	Class 900 Carbon Steel, Stainless Steel, LCC	
	Class 1500 Carbon Steel, Stainless Steel, LC	C15
High Pressure S		
	Class 2500 Carbon Steel, Stainless Steel	16
Fabricated Y Str		17-19
Flanged	Class 150, 300 Carbon Steel, Stainless Steel	
1 1	Class 600 Carbon Steel, Stainless Steel	18
1 1	Class 150, 300 Carbon Steel, Stainless Steel	
	(Standard Buttweld Fittings)	
Basket Strainers		20-32
Cast Basket Strai		20-26
	harts	
Threaded	Class 125 Cast Iron	
18/16/26 /01	Class 150 Stainless Steel	
Flanged	Class 125 Ductile Iron	
	Class 125 Cast Iron	
	Class 150 Carbon Steel, Stainless Steel	
	Class 300 Carbon Steel, Stainless Steel	
Fabricated Baske		27-32
Flanged	Class 150 Carbon Steel, Stainless Steel	1
	(Quick Opening Eye Bolts)	
	Class 150, 300 Carbon Steel, Stainless Steel	
	Class 600 Carbon Steel, Stainless Steel	29
	Class 150, 300 Carbon Steel, Stainless Steel	00
0	(Quick Opening Hinged Cover)	
	trainer Options	
Pressure	Drop Charts	

Fabricated Dual Basket Strainers	33-35
BDB (Bolted), DBH150, DBH150SS	
Class 150 - Short Face to Face	
Class 150 - with Optional Knife Gate Valves	
Fabricated Tee Strainers	36-39
Class 150, 300 Carbon Steel, Stainless Steel	
Class 150, 300 Carbon Steel, Stainless Steel	
(Quick Opening Hinged Cover)	
Class 150, 300 Carbon Steel, Stainless Steel	
(Angled Flow Design)	
Pressure Drop Charts	
Fabricated Sanitary Basket Strainers	40-41
Class 150 Stainless Steel (Try Clamp)	40
Class 150 Duplex Basket Stainless Steel (Try Clamp)	
Custom Strainer Screen Selection	42-43
Overview and Quad Reverse Cone Strainer	42
Custom Basket/Screen Types	43
Perforated Material and Mesh, Conversion Charts	
Duplex Strainers	45-49
Duplex Strainers - 3/4" to 4"	45-46
Product Information	45
Ordering Selection Table	45
Dimensional Data	46
Duplex Strainers - 5" to 8"	47-48
Product Information and Ordering Selection Table	47
Options and Dimensional Data	48
Duplex Strainer Pressure Drop Charts	
Automatic Strainers	50-58
The Web Automatic Self-Cleaning Strainers	50-51
Sequence of Operation	50
Application and Features	51
Wedge Wire Straining Element - Features and Advanta	ges51
Straining Element Selection and Model Information	52
The Spyder-Clean Automatic Self-Cleaning Strainers	53
Spyder-Clean Advantage	53
Application and Features	53
Specifications / Dimensions / Weights	54-55
Specifications and Options	
The Web Automatic Cast Self-Cleaning Strainers	
Sequence Controllers	
WarrantyBac	k Cover







Commitment to Quality

Sure Flow Equipment Inc. features complete custom engineered design and fabrication expertise within a quality focused state-of-the-art manufacturing facility. Commitment to quality, customer satisfaction and continual improvement is integral to our manufacturing processes and ensures custom engineered strainers meet your design specifications and stringent quality requirements. We've made it easy for you to place your order with confidence.

Sure Flow Equipment Inc. provides industry with Custom Engineered Fabricated Strainers to many design codes. Custom products are designed and manufactured to ASME SECTION VIII, DIV 1, Current Edition. ASME "U" Code Stamp and ASME "UM" Code Stamp are available on certain products as specified in this brochure.

The Sure Flow Equipment Inc. list of Certifications includes:

ISO 9001:2008 Certificate of Registration

ASME "U" Code Stamp Certificate of Authorization and ASME "UM" Code Stamp Certificate of Authorization (ASME Boiler and Pressure Vessel Code; ASME Section VIII, Div 1, Current Edition);

National Board Certified and authorized to apply the "NB" Mark for pressure vessels and/or pressure retaining items manufactured in accordance with ASME "U" Code Stamp and ASME "UM" Code Stamp;

TSSA Certificate of Authorization (Technical Standards & Safety Authority) for the manufacture of pressure vessels in accordance with ASME Boiler and Pressure Vessel Code, Section VIII, Division 1 and CSA Standard B51, Boiler, Pressure Vessel and Pressure Piping Code.

CE Mark is available

CRN's (Canadian Registration Numbers) are available upon request

Compliance to NAFTA (North American Free Trade Agreement) is available upon request

C-TPAT Certified (Customs-Trade Partnership Against Terrorism)

Recognized by PIP (Partners In Protection) for our C-TPAT status

Sure flow

Equipment Inc.

Member of FCI (Fluid Controls Institute) and Vice Chairman of Pipeline Strainer Section





PRODUCTION CAPABILITIES AND ENGINEERING EXPERTISE

Head Office and Production Facility

- 100,000 Square foot facility
- Central distribution centre
- All finished products
- Complete machine shop, lathe, vertical and horizontal boring
- 12 Welding stations with Jib cranes
- Fully equipped with overhead cranes
- 40 Foot drive in dock, dock height door and service door
- 20 Foot paint booth

Welding Capabilities

- MIG (GMAW)
- TIG (GTAW)
- Submerged Arc Welding (SAW)
- Flux-Core (FCAW)
- Stick Electrode (SMAW)

Additional Services

- Heat Tracing and Treatment
- Full Material Traceability
- Stress Relieving
- Oxygen Service Cleaning and Degreasing
- Machining
- Steel Painting includes Tank Linings, Protective Coatings, Chemical Corrosion Resistance
- Sand Blasting
- Plasma Cutting
- Water Jet Cutting (Carbon Steel, Stainless Steel and Aluminum thickness up to 1")

Sure flow

Equipment Inc.

Contour Beveling

Testing

- RT, UT, MT, LP
- Film Thickness Testing
- Adhesion Testing
- Holiday Testing
- Hydrostatic, Pneumatic
- Hardness Testing
- PMI Positive Material Identification
- Non-Destructive Testing
- Automated Marking System

To provide you with the most elite Strainer, Check Valve, Butterfly Valve, and a variety of other industrial valves, Sure Flow uses an in-house handheld PMI Positive Material Identification Analyzer. Within five seconds we can provide a full traceability of any alloy; plus download the analysis to provide a

Material Test Report (MTR). We can readily supply in-house Material Test Reports for castings, welding rod, wire and all piping components, etc., to validate material composition.

Engineering Expertise

- Full in-house design, Engineering Department
- CAD services to design and build specialty products
- CFD Computational Fluid Dynamics software program
- 3D Product Models

3D Computerized Product Models

This capability enables our Sure Flow Engineering Department to provide a better illustration of the installation, flow and positioning of our custom engineered products.

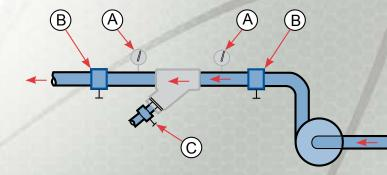


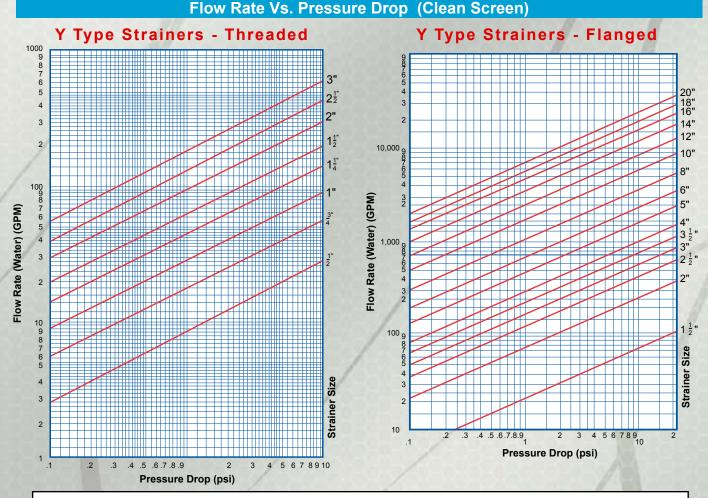


Y STRAINERS

"Y" Strainers take their name from their configuration. They are most commonly used in pressurized lines, gas or liquid, but can also be used in suction or vacuum conditions. They are intended for applications where small amounts of solid particulate are expected, and where clean-out will be infrequent. If solids will flush easily from the screen, and fluid can be exhausted to atmosphere, a blow-down valve on the drain port will allow clean-out without removal of the screen, and without interrupting the process flow.

- A. Pressure gauges to indicate clogged screen
- B. Isolation valves for servicing strainer
- C. Optional manual or auto blow-down





Note: These charts are for theoretical calculations <u>ONLY</u>. Please contact our office with your exact specifications and you will be provided with factory calculations.



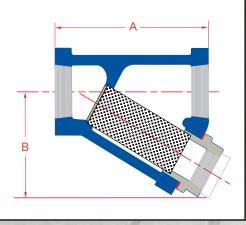


T250 - Cast Iron

NPT End Connections



Sure Flow threaded strainers in Cast Iron feature a machined seat which ensures a perfect fit for the removable, stainless steel screen. All sizes come complete with NPT blow-off with plug, which can be replaced with a ball valve for on-line blow-down of particulate.



Notes:

Must specify if for steam service

Manufacturer reserves the right to modify dimensions, materials, or design. Consult factory for certification.

Construction

Cast Iron - Body, Cover and Plug

- High Tensile ASTM A126 Class B

All screens are Stainless Steel

Dimensions (Inches)									
S	Size		В	Blow-Off	Shipping				
Inches	Prefix	А	J	NPT	Weight (LBS)				
1/2	0050	3 3/16	2 1/16	3/8	5				
3/4	0075	3 3/4	2 7/16	1/2	6				
1	0100	4	2 5/8	1/2	8				
1 1/4	0125	5	3 3/8	3/4	13				
1 1/2	0150	5 3/4	3 7/8	3/4	15				
2	0200	7	4 3/4	1	24				
2 1/2	0250	9 1/4	5 7/8	1 1/2	37				
3	0300	10	6	1 1/2	48				

		Operating Pressures and Temperatures				
Ordering Information Example: Include full description			Туре	Size	psi @ Temp Steam*	psi @ Temp WOG
Size	Model	Screen	T250	1/2" - 3"	250 @ 400 °F	400 @ 150 °F
<u>(Prefix)</u>	(Prefix) Number Opening				Standard Screen	IS
0200	T250	032		Size	Standard	Opening
2" Threaded Y Strainer, Cast Iron, ASME Class 250,				1/2" - 2"	20 mesh	0.032"
20 Mesh Screen				2 1/2" - 3"	3/64" perf	0.045"

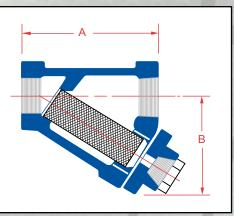




TB150 / TB300 - Bronze NPT and Sweat End Connections



Sure Flow threaded strainers in Cast Bronze feature a machined, tapered seat which ensures a perfect fit for the removable, stainless steel screen. All sizes come complete with NPT blow-off with plug, which can be replaced with a ball



valve for on-line blow-down of particulate.

Notes:

- Must specify if for steam service
- For Socket Weld add suffix "SW" to model number

Manufacturer reserves the right to modify dimensions

Cast Bronze - Body, Cover and Plug

Construction

- ASTM B62

Dimensions (Inches)												
Si	ze	А				В		Blow-Off NPT			Shipping Weight (LBS)	
Inches	Prefix	150	150SW	300	150	150SW	300	150	150SW	300	150	300
1/4	0025	3 3/16	3 3/8		2 3/16	2 3/8		3/8	3/8		2	
3/8	0038	3 3/16	3 3/8		2 3/16	2 3/8		3/8	3/8		2	
1/2	0050	3 3/16	3 3/8	3	2 3/16	2 3/8	2 5/16	3/8	3/8	3/8	2 1/2	2 1/2
3/4	0075	3 15/16	4 5/16	3 7/16	2 3/4	2 3/4	2 1/2	3/8	3/8	3/8	3	3
1	0100	4 9/16	5	4 1/16	2 15/16	3 3/16	3 1/8	1/2	1/2	3/4	5	6
1 1/4	0125	5 5/16	5 15/16	4 7/8	3 9/16	3 11/16	3 5/8	1/2	1/2	3/4	9	9
1 1/2	0150	6 3/16	6 15/16	5 3/4	3 13/16	4 1/8	4 1/8	1/2	1/2	3/4	10	11
2	0200	7 1/2	8 11/16	6 3/4	5 7/16	5 3/16	5	1/2	1/2	3/4	16	19
2 1/2	0250	9 1/16		7 1/2	5 15/16		5 1/4	1/2		1 1/4	29	29
3	0300	10 3/16		8 1/2	6 5/16		6 1/2	1/2		1 1/4	38	42

Ordering Information									
Example: Include full description									
Size	Model	Screen							
(Prefix)	Number	Opening							
0150	TB150	032							

				and the second sec					
Operating Pressures and Temperatures									
	Туре	Size	psi @ Temp Steam*	psi @ Temp WOG					
	TB150	1/4" - 3"	150 @ 358 °F	300 @ 150 °F					
	TB300	1/2" - 3"	300 @ 417 °F	400 @ 150 °F					

	Standard Screens							
Size		Standard	Opening					
	1/4" - 2"	20 mesh	0.032"					
	2 1/2" - 3"	3/64" perf	0.045"					

1 1/2" NPT, Y Strainer, Bronze, ASME Class 150, 20 Mesh Screen



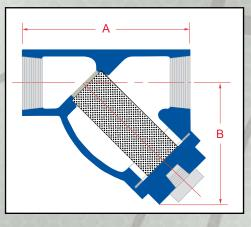


YT6 / YT6SS - Cast Steel / Cast 316 Stainless Steel

NPT or Socket Weld Connections

Threaded or Socket Weld strainers in Cast Steel and Cast Stainless Steel are rated for up to 1480 psi for

Water, Oil or Gas. A machined, tapered seat ensures a perfect fit for the removable, stainless steel screen. All sizes come complete



with blow-off and plug, which can be replaced with a ball valve for on-line blow-down of particulate.

Notes:

- Must specify if for steam service
- For Socket Weld add suffix "SW" to model number

Manufacturer reserves the right to modify dimensions, materials, or design. Consult factory for certification.

Construction

Cast Steel - Body, Cover and Plug - ASTM A216 Grade WCB Stainless Steel - Body, Cover and Plug - ASTM A351 Grade CF8M All screens are Stainless Steel

Si	Size		В	Blow-Off	Shipping
Inches	Prefix		В	NPT	Weight (LBS)
1/2	0050	3 1/4	2 3/16	1/4	4
3/4	0075	3 5/8	2 3/4	1/4	5
1	0100	4 1/4	3 3/16	1/2	6
1 1/4	0125	5 1/4	3 7/8	1/2	8
1 1/2	0150	6 1/4	4 3/4	1/2	10
2	0200	7 5/8	6	3/4	18
2 1/2	2 1/2 0250		7	1 1/4	25
3	0300	9 1/2	8 1/2	1 1/4	30

			1	Operating Pres	sures and Temperat	ures
0	rdering Informa	tion	Туре	Size	psi @ Temp Steam*	psi @ Temp WOG
Example: Incl	YT6	1/2" - 3"	600 @ 486 °F	1480 @ 100 °F		
Size	Model	Screen	YT6SS	1/2" - 3"	600 @ 486 °F	1440 @ 100 °F
(Prefix)	(Prefix) Number Opening				Standard Screer	IS
0150	YT6SS	032		Size	Standard	Opening
				1/2" - 1"	1/32" perf	0.032"
1 1/2" NPT, Y Strainer, 316 SS, ASME Class 600, 1/32" Perf Screen				1 1/4" - 2"	1/32" perf	0.032"



Toll Free: 1-800-263-8251 Toll Free Fax: 1-800-876-1164 International: 1-905-335-1350 International Fax: 1-905-332-4993 Email: info@sureflowequipment.com www.sureflowequipment.com

2 1/2" - 3"

3/64" perf

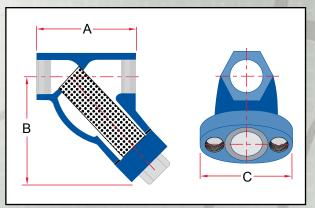


0.045"

YTC1500CM / YTC1500SS - Cast Chrome-Moly / Cast 316 Stainless Steel

NPT or Socket Weld Connections

Sure Flow Class 1500 ASME Strainers are available in Stainless Steel and Chrome-Moly WC6. A bolted cover allows for quick, easy screen removal and a machined. tapered seat ensures a



perfect fit for the removable stainless steel screen. This Strainer may be installed in vertical or horizontal pipelines with the blow-off connection at the lower end of the screen.

Blow-off drain to be in NPT or Socket Weld. Please specify.

Notes:

Must specify if for steam service

Manufacturer reserves the right to modify dimensions, materials, or design. Consult factory for certification.

Construction

Chrome-Moly - Body, Cover - ASTM A217 Grade WC6 Stainless Steel - Body, Cover - ASTM A351 Grade CF8M All screens are Stainless Steel

3/64" perf

		Dimensio	ns (Inches)		
Si	Size A		В	С	Shipping
Inches	Prefix		U U	C	Weight (LBS)
1/2	0050	3 5/8	3 7/8	4	16
3/4	0075	4 1/4	4 9/16	4 7/8	19
1	0100	4 7/8	5 5/16	5 5/8	23
1 1/2	0150	6 3/8	6 5/8	7 9/16	38
2	0200	8 5/8	8 1/2	9 1/8	68
2 1/2	0250	9	8 3/4	9 1/4	95
3	0300	9 3/4	10 1/16	9 9/16	114

	Operating Pressures and Temperatures						
Ordering Information				Туре	Size	psi @ Temp Steam*	р
Example: In	YTC1500CM	1/2" - 3"	1500 @ 596 °F	375			
Size	Model	Screen	0	YTC1500SS	1/2" - 3"	1500 @ 596 °F	360
(Prefix)	Number	Opening		/		Standard Scree	ns
0200	YTC1500CM	032		1	Size	Standard	
2" NPT, Y Strainer, Cast Chrome-Moly,				/	1/2" - 2"	1/32" perf	

ASME Class 1500, 1/32" Perf Screen



Toll Free: 1-800-263-8251 Toll Free Fax: 1-800-876-1164 International: 1-905-335-1350 International Fax: 1-905-332-4993 Email: info@sureflowequipment.com www.sureflowequipment.com

2 1/2" - 3"



psi @ Temp WOG

3750 @ 100 °F

3600 @ 100 °F

Opening

0.032"

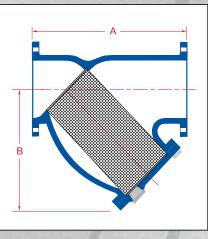
0.045"

YF125 - Cast Iron

Class 125 Flanged End Connections



Sure Flow Cast Iron Flanged Strainers feature a machined seat which ensures a perfect fit for the removable, stainless steel screen. All sizes come complete with flanged blow-off cover, gasket & plug. May be installed in vertical or horizontal pipelines with blow-off connection at the lower end of the screen.



Construction

Notes:

Must specify if for steam service

Manufacturer reserves the right to modify dimensions, materials, or design. Consult factory for certification.

Cast Iron - Body, Cover and Plug - High Tensile ASTM A126 Class B All screens are Stainless Steel

		Dime	ensions (Inches)		
S	ize	٨	D	Blow-Off NPT	Chipping Moight (LDC)
Inches	Prefix	А	В	BIOW-OIL NP I	Shipping Weight (LBS)
2	0200	7 7/8	5 1/4	1/2	21
2 1/2	0250	10	6 1/2	1	32
3	0300	10 1/8	7	1	39
4	0400	12 1/8	8 1/4	1 1/2	69
5	0500	15 5/8	11 1/4	2	110
6	0600	18 1/2	13 1/2	2	153
8	0800	21 5/8	15 1/2	2	284
10	1000	25 3/4	18 1/2	2	426
12	1200	29 7/8	21 3/4	2	667
14	1400	33 1/4	25	2	903
16	1600	38 3/8	26 1/2	2	1254
18	1800	43 1/8	31	2	1642
20	2000	49 1/2	36 1/4	2	2615

				Operating Pressures and Temperatures			
0	Туре	Size	psi @ Temp Steam*	psi @ Temp WOG			
Example: Inc	lude full descript	ion	YF125	2" - 12"	125 @ 344 °F	200 @ 150 °F	
Size	Model	Screen	YF125	14" - 20"	125 @ 344 °F	150 @ 150 °F	
(Prefix)	Number	Opening	- /			New York	
					Standard Screer	າຣ	
0400 YF125 125			Size	Standard	Opening		
4" Flanged, Y Strainer, Cast Iron, Class 125				2" - 3"	3/64" perf	0.045"	

ASME Flanges, 1/8" Perf Screen



Toll Free: 1-800-263-8251 Toll Free Fax: 1-800-876-1164 International: 1-905-335-1350 International Fax: 1-905-332-4993 Email: info@sureflowequipment.com www.sureflowequipment.com

4" - 20"

1/8" perf

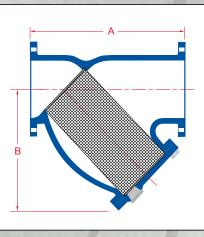


YF250 - Ductile Iron

Class 250 Flanged End Connections



Sure Flow Ductile Iron Flanged Strainers feature a machined seat which ensures a perfect fit for the removable, stainless steel screen. All sizes come complete with flanged blow-off cover, gasket & plug. May be installed in vertical or horizontal pipelines with blow-off connection at the lower end of the screen.



Notes:

Must specify if for steam service

Manufacturer reserves the right to modify dimensions, materials, or design. Consult factory for certification.

Ductile Iron - Body, Cover and Plug - ASTM A536 Class 65-45-12 All screens are Stainless Steel

Construction

		Dime	ensions (Inches)			
S	ize	A	В	Blow-Off NPT	Shipping Woight (LRS)	
Inches	Prefix	A	D		Shipping Weight (LBS)	
2	0200	8 5/8	5 1/4	1/2	34	
2 1/2	0250	10 5/8	6 1/2	1	54	
3	0300	12	7	1	72	
4	0400	14 1/2	8 1/4	1 1/2	114	
5	0500	16 3/8	11 1/4	2	174	
6	0600	19 5/16	13 1/2	2	204	
8	0800	23 3/8	15 1/2	2	432	
10	1000	27 3/8	18 1/2	2	660	
12	1200	32	21 3/4	2	978	

Ordering Information			Operating Pressures and Temperatures				
	lude full descript	and the second se	Туре	Size	psi @ Temp Steam*	psi @ Temp WOG	
Size	Model	Screen	YF250	2" - 12"	250 @ 400 °F	500 @ 150 °F	
(Prefix)	Number	<u>Opening</u>			Standard Screer	าร	
0800	YF250	125		Size	Standard	Opening	
8" Flanged, Y S	trainer, Ductile Iron,	Class 250		2" - 3"	3/64" perf	0.045"	
ASME Flanges,	1/8" Perf Screen			4" - 12"	1/8" perf	0.125"	

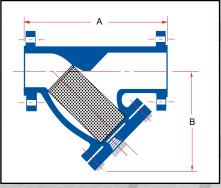




YF150 / YF150SS - Cast Steel / Cast 316 Stainless Steel

Class 150 Flanged End Connections

Sure Flow Class 150 ASME Flanged strainers are available in Carbon Steel and Stainless Steel. A machined, tapered seat ensures a perfect fit for the removable, stainless steel screen. Size 2" and larger come complete with flanged blow-off cover, gasket & plug. 1 1/2" and smaller come



complete with solid threaded cover and gasket. May be installed in vertical or horizontal pipelines with blow-off connection at the lower end of the screen.

Notes:

Must specify if for steam service

Sizes 14" and larger are available in Cast Steel only.

Manufacturer reserves the right to modify dimensions, materials, or design. Consult factory for certification.

Carbon Steel - Body, Cover - ASTM A216 Grade WCB Stainless Steel - Body, Cover - ASTM A351 Grade CF8M All screens are Stainless Steel

Construction

	Dimensions (Inches)							
		ize	А	В	Blow-Off	Shipping		
	Inches	Prefix			NPT	Weight (LBS)		
	1/2	0050	6	2 9/16	1/4	9		
	3/4	0075	7 1/2	3	1/4	11		
	1	0100	7 3/8	3 3/8	1/4	15		
	1 1/2	0150	7 1/4	4 3/4	1/2	18		
2	2	0200	8 5/8	4 7/8	1/2	30		
	2 1/2	0250	10 1/4	7 1/2	3/4	44		
	3	0300	11 5/8	7 3/4	1	60		
	4	0400	14 1/4	9 1/8	1 1/2	96		
	5	0500	17 5/8	11	2	150		
	6	0600	18 5/8	13 3/8	2	174		
1	8	0800	24 3/8	14 5/8	2	264		
	10	1000	26	17 1/4	2	414		
	12	1200	30 3/8	21	2	615		
	14	1400	36	27 3/16	2	720		
	16	1600	46 9/16	30 1/4	2	956		
	18	1800	46	35 11/16	2	1130		
	20	2000	49 1/2	40	2	1500		
	24	2400	58 3/8	44 1/2	2	1990		

						and a second sec	
Oudering Information			Operating Pressures and Temperatures				
	Ordering Information Type			Size	psi @ Temp Steam*	psi @ Temp WOG	
Example: Inc	clude full description	on	YF150	1/2" - 24"	150 @ 358 °F	285 @ 100 °F	
Size	Model	Screen	YF150SS	1/2" - 12"	150 @ 358 °F	275 @ 100 °F	
(Prefix)	Number	Opening			Standard Scree	ens	
0400	YF150SS	125		Size	Standard	Opening	
4" Flanged, Y Strainer, Cast Stainless Steel, Class 150				1/2" - 1 1	/2" 1/32" perf	0.032"	
ASME Flanges 1/8" Perf Screen				2" - 3"	3/64" perf	0.045"	

ASME Flanges, 1/8" Perf Screen



Toll Free: 1-800-263-8251 Toll Free Fax: 1-800-876-1164 International: 1-905-335-1350 International Fax: 1-905-332-4993 Email: info@sureflowequipment.com www.sureflowequipment.com

4" - 24

1/8" perf

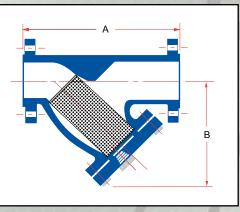


0.125'

YF300 / YF300SS - Cast Steel / Cast 316 Stainless Steel

Class 300 Flanged End Connections

Sure Flow Class 300 ASME Flanged strainers are available in Carbon Steel and Stainless Steel. A machined, tapered seat ensures a perfect fit for the removable, stainless steel screen. All sizes come complete with flanged blow-off cover, gasket & plug. May be installed in vertical or



horizontal pipelines with blow-off connection at the lower end of the screen.

Construction

Must specify if for steam service •

Notes:

Manufacturer reserves the right to modify dimensions, materials, or design. Consult factory for certification.

Carbon Steel - Body, Cover - ASTM A216 Grade WCB Stainless Steel - Body, Cover - ASTM A351 Grade CF8M All screens are Stainless Steel

		Dimension	s (Inches)		
	ze	A	В	Blow-Off	Shipping
Inches	Prefix	\sim		NPT	Weight (LBS)
1	0100	7 7/8	4 1/8	1/4	23
1	0100H	7 7/8	4 1/8	1/4	24
1 1/2	0150	7 9/16	4 3/8	1/2	27
2	0200	9 3/4	6 1/8	1/2	47
2	0200H	9 3/4	6 1/2	1/2	50
2 1/2	0250	10 11/16	7 7/16	1	64
3	0300	12 9/16	9	1 1/4	87
3	0300H	13 1/2	9 1/16	1 1/4	94
4	0400	14 5/8	11	1 1/2	165
4	0400H	16 5/8	11 3/16	1 1/2	170
5	0500	18 1/2	15 3/8	2	186
6	0600	19 3/4	15 1/2	2	260
8	0800	25	16 1/4	2	385
10	1000	29 1/8	19 1/4	2	610
12	1200	33 3/4	24	2	1300

DHOHED H				Operating Pressures and Temperatures				
Ordering Information Example: Include full description		Туре	Size	psi @ Temp Steam*	psi @ Temp WOG			
Size	Model	Screen	YF300	1" - 12"	300 @ 417 °F	740 @ 100 °F		
SIZE	MOUEI	Scieen	YF300SS	1" - 12"	300 @ 417 °F	720 @ 100 °F		
(Prefix)	Number	Opening	/		Standard Screer	ns		
0400	YF300SS	125	1	Size	Standard	Opening		
4" Flanged, Y Strainer, Cast Stainless Steel, Class 300 ASME Flanges, 1/8" Perf Screen			1	1" - 3"	3/64" perf	0.045"		
				4" - 12"	1/8" perf	0.125"		



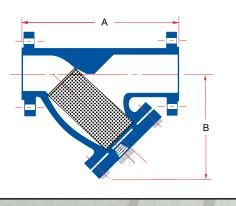


YF600 / YF600SS - Cast Steel / Cast 316 Stainless Steel

Class 600 Flanged or RTJ End Connections



Sure Flow Class 600 ASME Flanged Cast Y Strainers are available in both Carbon Steel and Stainless Steel. They provide economical protection for Water, Oil or Gas service. A machined, tapered seat ensures a perfect fit for the removable. stainless steel screen.



These strainers may be installed in vertical or horizontal pipelines with the blow-off connection at the lower end of the screen.

Notes:

Must specify if for steam service

Manufacturer reserves the right to modify dimensions, materials, or design. Consult factory for certification.

Carbon Steel - Body, Cover - ASTM A216 Grade WCB Stainless Steel - Body, Cover - ASTM A351 Grade CF8M All screens are Stainless Steel

Construction

	Dimensions (Inches)						
S	ize	A B	Blow-Off	Shipping Weight (LBS)			
Inches	Prefix			NPT	600		
2	0200	11	6 1/8	1/2	53		
2 1/2	0250	12	7 1/4	1	79		
3	0300	13 1/2	8	1 1/4	100		
4	0400	17 15/16	9 3/8	1 1/2	210		
5	0500	22 1/4	12 3/8	2	330		
6	0600	25 5/8	17 1/4	2	410		
8	0800	31 3/4	18 1/2	2	834		
10	1000	37 11/16	21 5/8	2	1200		
12	1200	42	26 3/4	2	1445		

			()	Operating Pressures and Temperatures			
	ordering Information	Туре	Size	psi @ Temp Steam*	psi @ Temp WOG		
Example: Inc	lude full description	on	YF600	2" - 12"	600 @ 486 °F	1480 @ 100 °F	
Size	Model	Screen	YF600SS	2" - 12"	600 @ 486 °F	1440 @ 100 °F	
(Prefix)	Number	Opening				All second	
0500	YF600SS	125	1		Standard Scree	าร	
			1	Size	Standard	Opening	
5" Flanged, Y Strainer, Cast Stainless Steel, Class 600 ASME Flanges, 1/8" Perf Screen			1	2" - 3"	3/64" perf	0.045"	
			/	4" - 12"	1/8" perf	0.125"	



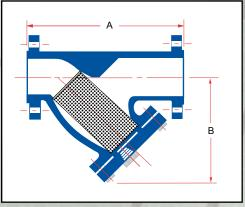


YF900 / YF900SS - Cast Steel / Cast 316 Stainless Steel YF900LCC - Cast Low Temperature Carbon Steel

Class 900 Flanged or RTJ End Connections



Sure Flow Class 900 ASME Flanged Cast Y Strainers are available inbothCarbon Steel and Stainless Steel. They provide economical protection for Water, Oil or Gas service. A machined, tapered seat ensures a perfect fit for the removable, stainless steel screen. These strainers may



be installed in vertical or horizontal pipelines with the blow-off connection at the lower end of the screen.

Notes:

- Must specify if for steam service
- Units are standard with no drain.
- YF1500 is substituted for 2" size

Manufacturer reserves the right to modify dimensions, materials, or design. Consult factory for certification.

Carbon Steel - Body, Cover - ASTM A216 Grade WCB Stainless Steel - Body, Cover - ASTM A351 Grade CF8M Low Temperature Carbon Steel - Body, Cover - ASTM A352 Grade LCC All screens are Stainless Steel

Construction

	Dimensions (Inches)						
1	Si	ze	А	В	Blow-Off	Shipping Weight	
	Inches	Prefix	A	D	NPT	(LBS)	
	2	0200	15 1/4	11 11/16	optional	152	
	3	0300	20 1/4	14 1/2	optional	196	
-	4	0400	23 1/4	18 1/8	optional	360	

For YF900 6-inch size and YF900 8-inch size:

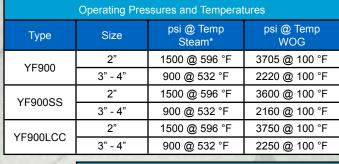
FWT900 6-inch size and FWT900 8-inch size Fabricated Y Strainers are used.

Ordering Information

Example: Include full description

<u>(Pielix)</u> 0400	YF900SS	<u>opening</u> 125
(Prefix)	Number	Opening
Size	Model	Screen

4" Flanged, Y Strainer, Cast Stainless Steel, Class 900 ASME Flanges, 1/8" Perf Screen



Standard Screens				
Standard	Opening			
3/64" perf	0.045"			
1/8" perf	0.125"			
	Standard 3/64" perf			

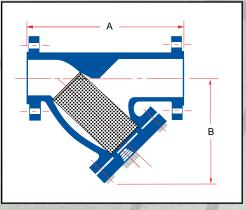




YF1500 / YF1500SS - Cast Steel / Cast 316 Stainless Steel YF1500LCC - Cast Low Temperature Carbon Steel

Class 1500 Flanged or RTJ End Connections

Sure Flow Class 1500 ASME Flanged Cast Y Strainers are available in both Carbon Steel and Stainless Steel. They provide economical protection for Water, Oil or Gas service. A machined, tapered seat ensures a perfect fit for the removable, stainless



steel screen. These strainers may be installed in vertical or horizontal pipelines with the blow-off connection at the lower end of the screen.

Notes:

- Must specify if for steam service
- Units are standard with no drain.

Manufacturer reserves the right to modify dimensions, materials, or design. Consult factory for certification.

Carbon Steel - Body, Cover - ASTM A216 Grade WCB Stainless Steel - Body, Cover - ASTM A351 Grade CF8M Low Temperature Carbon Steel - Body, Cover - ASTM A352 Grade LCC All screens are Stainless Steel

Construction

		Dimensions (Inches)						
1	Si	Size		В	Blow-Off	Shipping Weight		
	Inches	Prefix	A	D	NPT	Shipping Weight (LBS)		
	2	0200	15 1/4	11 11/16	optional	152		
1	3	0300	20 1/4	14 1/2	optional	290		
	4	0400	23 1/4	18 1/8	optional	504		

For YF1500 6-inch size and YF1500 8-inch size:

 $FWT1500\,6\mathchar`-$ inch size and $FWT1500\,8\mathchar`-$ inch size Fabricated Y Strainers are used.

Ordering Information

Example: Include full description

Size	Model	Screen
(Prefix)	Number	Opening
0200	YF1500	045

2" Flanged, Y Strainer, Cast Steel, Class 1500 ASME Flanges, 3/64" Perf Screen

Operating Pressures and Temperatures						
Туре	Size	psi @ Temp Steam*	psi @ Temp WOG			
YF1500	2" - 4"	1500 @ 596 °F	3705 @ 100 °F			
YF1500SS	2" - 4"	1500 @ 596 °F	3600 @ 100 °F			
YF1500LLC	2" - 4"	1500 @ 596 °F	3750 @ 100 °F			

	Standard Screens				
Size	Standard	Opening			
2" - 3"	3/64" perf	0.045"			
4"	1/8" perf	0.125"			

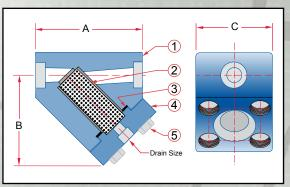




HIGH PRESSURE Y STRAINERS

YBC2500 / YBC2500SS - Carbon Steel / Stainless Steel Socket Weld or NPT Threaded End Connections

The high strength forged carbon steel or stainless steel construction is designed for higher pressure applications. If all stainless steel construction is needed, add "SS" to the



model number. Stainless steel spiral wound gasket is standard.

Notes:

- Higher ASME pressure ratings available
- Larger sizes available
- Unit is Standard with no drain

Manufacturer reserves the right to modify dimensions, materials, or design. Consult factory for certification.

Construction						
Item	1	2	3	4	5	
Description	Body	Screen	Gasket	Cover	Bolting	

Dimensions (Inches)							
S	Size		В	С	Blow-Off	Shipping Weight	
Inches	Prefix	A		5	Drain	(LBS)	
1/2	0050	5 1/2	4 7/8	4 3/8	optional	124	
3/4	0075	6	5 1/2	4 3/4	optional	124	
1	0100	7 1/4	6 7/8	5 1/8	optional	124	
1 1/4	0125	7 3/4	7 11/16	5 1/8	optional	140	
1 1/2	0150	8 3/8	7 3/4	6	optional	140	
2	0200	9 1/4	9 1/16	6 3/4	optional	140	
2 1/2	0250	11	10 1/8	7 3/4	optional	190	
3	0300	14 11/16	12 5/16	10 1/2	optional	190	

					1-
C	ordering Informat	ion	88 <u> </u>	Operating	g Pressures and Tem
Example: Inc	clude full description	on	Туј	pe	Size
Size	Model	Screen	YBC2	2500	1/2" - 3"
(Prefix)	Number	Opening	YBC25	500SS	1/2" - 3"
0150	YBC2500	045			Standard Screens
	Pressure Y Strainer,	Siz	ze	Standard	
ASME Class 28	500, 3/64" Perf Screer	1	1/2"	- 3"	3/64" perf



Toll Free: 1-800-263-8251 Toll Free Fax: 1-800-876-1164 International: 1-905-335-1350 International Fax: 1-905-332-4993 Email: info@sureflowequipment.com www.sureflowequipment.com



psi @ Temp WOG

6170 @ 100 °F

6000 @ 100 °F

Opening 0.045"

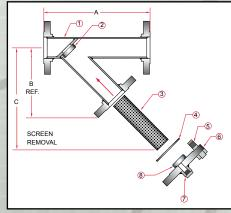
ures and Temperatures

FABRICATED Y STRAINERS

FW150 / FW300 - Carbon Steel FW150SS / FW300SS - Stainless Steel



Sure Flow Fabricated "Y" Strainers can be designed to your specific application in Carbon Steel or Stainless Steel, along with other materials such as exotic alloys. Pipe sizes 2" to 24" in Class 150 and Class 300 ASME flanges are standard with the capability to supply larger pipe sizes and/or



higher ASME pressure ratings. Screen sizes can be tailored to hold sufficient solids for the required time between clean-outs. Flange sizes can be chosen to fit existing piping, or to achieve the required clean pressure drop. Hinge covers are also available for quick opening. Please contact factory for details.

Notes:

- Higher ASME pressure ratings available
- Larger sizes available

Manufacturer reserves the right to modify dimensions, materials, or design. Consult factory for certification.

Construction								
Item	1	2	3	4	5	6	7	8
Description	Body Assembly	Screen Guide	Screen	Gasket	Bolting	Blind Flange	Drain Assembly	Screen Guide

	Dimensions (Inches)						
Si	ze	А	В	С			
Inches	Prefix	150 and 300	150 and 300	150 and 300			
2	0200	12	8 1/2	12			
2 1/2	0250	13	10	14			
3	0300	15	11	16 1/2			
4	0400	18	13	18			
5	0500	18	14 1/2	21			
6	0600	24	16	23			
8	0800	30	21	30			
10	1000	34	23	33			
12	1200	36	24	38			
14	1400	36	30 1/2	43			
16	1600	41 9/16	32	51			
18	1800	46	35	57			
20	2000	49 1/2	39	61			
24	2400	58 3/8	44	70			

Ordering Information

Example: Include full description								
Size	Model	Screen						
(Prefix)	Number	<u>Opening</u>						
1400	FW300	125						

	Operating Pressures and Temperatures							
	Туре	Size	psi @ Temp Steam	psi @ Temp WOG				
	FW150	2" - 24"	150 @ 366 °F	285 @ 100 °F				
	FW150SS	2" - 24"	150 @ 366 °F	275 @100 °F				
Ś	FW300	2" - 24"	300 @ 422 °F	740 @ 100 °F				
	FW300SS	2" - 24"	300 @ 422 °F	720 @100 °F				

14" "Y" Strainer, Carbon Steel, Class 300 ASME Flanges, 1/8" Perf Screen, Bolted Cover

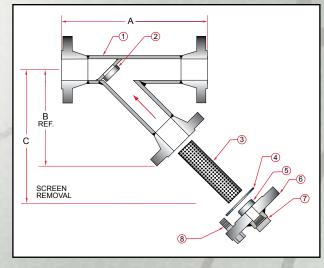




ABRICATED Y STRAINERS

FW600 - Carbon Steel FW600SS - Stainless Steel





Notes:

- Higher ASME pressure ratings available
- Larger sizes available

Manufacturer reserves the right to modify dimensions, materials, or design. Consult factory for certification.

					111			
Construction								
Item	1	2	3	4	5	6	7	8
Description	Body Assembly	Screen Guide	Screen	Gasket	Screen Guide	Blind Flange	Drain Assembly	Bolting

	Dimensions (Inches)						
S	lize	٨	D	0			
Inches	Prefix	A	В	С			
2	0200	16	14	19			
2 1/2	0250	17	15	21			
3	0300	19	17	24			
4	0400	22	20	28			
5	0500	26	24	34			
6	0600	28	26	37			
8	0800	34	32	45			
10	1000	40	34	48			
12	1200	44	36	50			
14	1400	50	38	53			
16	1600	55	41	58			
18	1800	60	45	63			
20	2000	65	50	70			
24	2400	75	55	77			

Ordering Information

Example: Inc	clude full descripti	on
Size	Model	Screen
<u>(Prefix)</u>	Number	Opening
0800	FW600	125

Operating Pressures and Temperatures						
Туре	Size	psi @ Temp Steam	psi @ Temp WOG			
FW600	2" - 24"	600 @ 489 °F	1480 @ 100 °F			
FW600SS	2" - 24"	600 @ 489 °F	1440 @100 °F			

8" Y Strainer, Carbon Steel, Class 600 ASME Flanges, 1/8" Perf Screen.



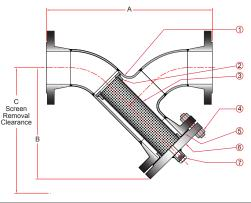


FABRICATED Y STRAINERS

FWT150 / FWT300 - Carbon Steel FWT150SS / FWT300SS - Stainless Steel

With Standard Buttweld Fittings

The Sure Flow Fabricated "FWT" Y strainer differs from the "FW" Y strainer by incorporating standard buttweld components into its construction. Fabricated in Carbon or Stainless Steel, pipe sizes 2" through 24" and in Class 150 and Class 300 ASME flanges, the standard strainer is suited for many applications. Sure Flow also has the capability to



supply larger pipe sizes and/or higher ASME pressure ratings where needed. Screen sizes can be tailored to hold sufficient solids for the required time between clean-outs. Flange sizes can be chosen to fit existing piping, or to achieve the required clean pressure drop. Hinge covers are also available for quick opening. Alternate materials of construction are available. Please contact factory for details.

Notes:

- Higher ASME pressure ratings available
- Larger sizes available

Manufacturer reserves the right to modify dimensions, materials, or design. Consult factory for certification.

		Con	structi	on		_	
Item	1	2	3	4	5	6	7
Description	Body Assembly	Screen Guide	Screen	Bolting	Gasket	Blind Flange	Drain Assembly

	Dimensions (Inches)								
Si	ze	ļ	A	E	3	(C		
Inches	Prefix	150	300	150	300	150	300		
2	0200	13 1/4	13 3/4	9	9 7/16	12	12 1/4		
2 1/2	0250	15 11/16	16 1/4	10 5/8	10 15/16	14 1/8	14 1/4		
3	0300	17 1/8	17 7/8	11 9/16	12 3/16	15 5/8	16		
4	0400	20 3/8	21 1/8	13 5/8	14 1/2	18 1/2	19		
5	0500	24 9/16	25 5/16	15 7/8	16 13/16	22 1/2	22 1/2		
6	0600	27 3/4	28 1/2	17 3/4	18 15/16	25 1/2	25 1/2		
8	0800	35	35 3/4	22	23 1/16	31	31 1/2		
10	1000	41 3/8	42 1/2	25 7/8	27 5/16	36 3/4	37 1/8		
12	1200	48 3/4	49 15/16	30 5/16	31 13/16	42 7/8	43 3/4		
14	1400	55 7/16	56 11/16	33 11/16	35 7/16	47 3/8	48 3/4		
16	1600	61 3/16	62 5/8	36 15/16	38 7/8	52 7/8	53 7/8		
18	1800	68 1/2	70	40 15/16	43 1/8	59 1/2	60		
20	2000	78 1/4	76 5/8	45 1/16	47 3/16	65 1/2	66 1/4		
24	2400	87 1/4	88 1/2	51 5/8	54 1/16	73 1/4	75 1/8		

Ordering Information

Example: Include full description

0400	FWT150	125
<u>(Prefix)</u>	Number	Opening
Size	Model	Screen

	Operating Pressures and Temperatures							
	Туре	Size	psi @ Temp Steam	psi @ Temp WOG				
ſ	FWT150	2" - 24"	150 @ 366 °F	285 @ 100 °F				
ſ	FWT150SS	2" - 24"	150 @ 366 °F	275 @100 °F				
I	FWT300	2" - 24"	300 @ 422 °F	740 @ 100 °F				
	FWT300SS	2" - 24"	300 @ 422 °F	720 @100 °F				


4" Y Strainer, Carbon Steel, Class 150 ASME Flanges, 1/8" Perf Screen.





BASKET STRAINERS

Basket Strainers feature top removal of the screen. The screen is in the form of a basket, with a lifting handle, so that all particulate captured and retained by the screen can be easily removed for disposal. They are intended for applications where larger amounts of solid particulate are expected, and where clean-out will be frequent. Most models have a standard or optional "Quick Release Cover" to allow fast and easy screen removal without the use of tools. For easily flushable solids, a modified cone-bottom basket can be fitted, with automatic or manual blow-down through the drain port. This will allow clean-out without removal of the screen, and without interrupting the process flow.

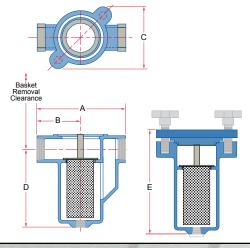


CAST SIMPLEX STRAINERS

BTC125 - Cast Iron

NPT Threaded and Quick Open Swivel Clamp Cover

Sure Flow Basket Strainers feature top removal of the screen. The screen is in the form of a basket, with a lifting handle, so that all particulate captured and retained by the screen can be easily removed for disposal. They are intended for applications where larger amounts of solid particulate are expected, and where



clean-out will be frequent. Models are standard with "Swivel Clamp Cover" to allow fast and easy screen removal without the use of tools. Covers have BUNA-N O-ring seals eliminating the need to change gaskets each time the strainer is serviced.

Notes:

• Must specify if for steam service

Manufacturer reserves the right to modify dimensions, materials, or design. Consult factory for certification.

Construction

Cast Iron - Body, Cover - ASTM A126 Class B **BUNA-N** - Cover O-Ring All screens are Stainless Steel

1		Dimensions (Inches)								
		ize	А	В	С	D	Е	Drain	Basket Removal	Shipping
	Inches	Prefix							Clearance	Weight (LBS)
	1/2	0050	6 3/8	2 13/16	5 7/16	5 1/4	7	1/2	5 7/8	18
1	3/4	0075	6 7/8	3 5/16	5 7/16	5 1/4	7 5/8	1/2	6 1/2	18
Γ	1	0100	6 7/8	3 5/16	5 7/16	5 1/4	7 5/8	1/2	6 1/2	18
Γ	1 1/4	0125	8 3/8	4 1/8	5 7/8	7 3/8	9 3/4	3/4	9	30
Γ	1 1/2	0150	8 3/8	4 1/8	5 7/8	7 3/8	9 3/4	3/4	9	30
Γ	2	0200	9 5/8	4 1/2	6 5/8	7 1/8	9 3/4	1	9 1/4	50
Γ	2 1/2	0250	12 3/4	5 3/8	8 3/16	8 5/8	12	1 1/2	11 3/8	65
Γ	3	0300	13 1/4	5 3/8	8 5/16	12	15 3/4	1 1/2	15	70

C	Orderin	ng Inf	format	tion

Example: Ir	nclude full description	1
Size	Model	Screen
(Prefix)	Number	Opening

(Prefix) 0150

BTC125

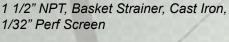
032

 Operating Pressures and Temperatures

 Type
 Size
 psi @ Temp WOG

 BTC125
 1/2" - 3"
 200 @ 150 °F

Standard Screens						
Size	Standard	Opening				
1/2" - 3"	1/32" perf	0.032"				





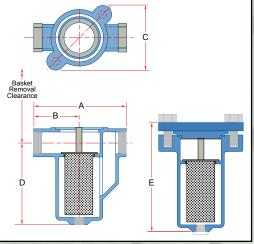


CAST SIMPLEX STRAINERS

BTC150SS - Cast 316 Stainless Steel

NPT Threaded and Quick Open Swivel Clamp Cover

Sure Flow Basket Strainers feature top removal of the screen. The screen is in the form of a basket, with a lifting handle, so that all particulate captured and retained by the screen can be easily removed for disposal. They are intended for applications where larger amounts of solid particulate



are expected, and where clean-out will be frequent. Models are standard with a bolted "Swivel Clamp Cover" to allow fast and easy screen removal with minimal tools. Covers have Viton O-ring seals, eliminating the need to change gaskets each time the strainer is serviced.

Notes:

Must specify if for steam service

SURE FLOW

51,230 0500

GFOM

Manufacturer reserves the right to modify dimensions, materials, or design. Consult factory for certification.

Construction

Stainless Steel - Body, Cover - ASTM A351 Grade CF8M Viton - Cover O-Ring All screens are Stainless Steel

	Dimensions (Inches)								
	ize	А	В	з с	D E	Е	E Drain	Basket Removal	Shipping
Inches	Prefix							Clearance	Weight (LBS)
1/2	0050	6 3/8	2 13/16	5 7/16	5 1/4	7	1/2	5 7/8	18
3/4	0075	6 7/8	3 5/16	5 7/16	5 1/4	7 5/8	1/2	6 1/2	18
1	0100	6 7/8	3 5/16	5 7/16	5 1/4	7 5/8	1/2	6 1/2	18
1 1/4	0125	8 3/8	4 1/8	5 7/8	7 3/8	9 3/4	3/4	9	30
1 1/2	0150	8 3/8	4 1/8	5 7/8	7 3/8	9 3/4	3/4	9	30
2	0200	9 5/8	4	6 5/8	7 1/8	9 3/4	1	9 1/4	50
2 1/2	0250	12 3/4	5 3/8	8 3/16	8 5/8	12	1 1/2	11 3/8	65
3	0300	13 1/4	5 3/8	8 5/16	12	15 3/4	1 1/2	15	70

Ordering Information

Example: Ind	clude full description	n
Size	Model	Screen
(Prefix)	Number	Opening
0150	BTC150SS	032

1 1/2" NPT, Basket Strainer, Cast Stainless Steel,

Operating Pressures and Temperatures							
Туре	Size	psi @ Temp WOG					
BTC150SS	1/2" - 3"	275 @ 100 °F					

Standard Screens							
Size	Standard	Opening					
1/2" - 3"	1/32" perf	0.032"					



1/32" Perf Screen

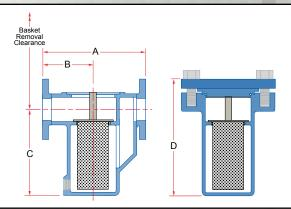


CAST SIMPLEX STRAINERS

BFH125 - Ductile Iron

Quick Open Swivel Clamp Cover

The Sure Flow model BFH125 Basket Strainers are a High Capacity design featuring Class 125 ASME Flanged end connections and top removal of the screen. The screen is



in the form of a basket, with a lifting handle, so that all particulate captured and retained by the screen can be easily removed for disposal. They are intended for applications where larger amounts of solid particulate are expected, and where clean-out will be frequent. Models are standard with a bolted "Swivel Clamp Cover" to allow fast and easy screen removal.

Notes:

Must specify if for steam service

Manufacturer reserves the right to modify dimensions, materials, or design. Consult factory for certification.

Construction

Operating Pressures and Temperatures

Size

1" - 6"

Standard Screens

Standard

3/64" perf

1/8" perf

Ductile Iron - Body, Cover - ASTM A536 Class 65-45-12 BUNA-N - Cover O-Ring All screens are Stainless Steel

1	Dimensions (Inches)								
	Si	ize	A	В		C D	Blow Off	Basket Removal	Shipping
	Inches	Prefix	~	J	0	ט	NPT	Clearance	Weight (LBS)
	1	0100	7 5/8	3 1/16	5	8 1/4	1/2	6 3/8	55
1	1 1/2	0150	10 1/4	3 15/16	7	10 5/8	1	8	55
	2	0200	10 1/2	4 1/4	7 5/8	11 13/16	1	8 3/4	59
	3	0300	13 1/8	4 15/16	10 5/8	15 13/16	1	11 11/16	101
	4	0400	16 3/4	6 5/16	10 3/4	17 1/16	1	12	197
	6	0600	19 5/8	7 1/2	18 3/8	26	1	19 3/8	362

Ordering Information

Example: Ind	clude full description	on
Size	Model	Screen
(Prefix)	Number	Opening
0250	BFH125	045

2 1/2" Basket Strainer, Cast Iron, Class 125 ASME Flanges, 3/64" Perf Screen



Toll Free: 1-800-263-8251 Toll Free Fax: 1-800-876-1164 International: 1-905-335-1350 International Fax: 1-905-332-4993 Email: info@sureflowequipment.com www.sureflowequipment.com

Туре

BFH125

Size

1" - 3"

4" - 6"



psi @ Temp WOG

150 @ 150 °F

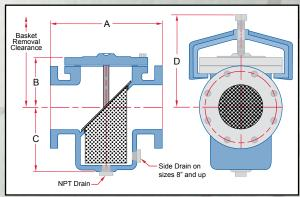
Opening

0.045"

CAST BASKET STRAINERS

BF125 / BFC125 - Cast Iron BFC Model has Quick Release Cover

Sure Flow Class 125 ASME Flanged basket strainers in Cast Iron are available with bolted or quick release clamped cover. Clamp cover units (Model BFC) are ideally suited for applications where



frequent clean-out of the basket is expected. Having a spare, clean basket on hand will greatly reduce the cleaning time, and differential pressure gauges, with alarms, can be supplied to get the maximum on-stream time between cleaning cycles.

Notes:

- Must specify if for steam service
- Drain location may differ from image shown
- Quick Release Clamp Cover only available on sizes 2" 12"

Manufacturer reserves the right to modify dimensions, materials, or design. Consult factory for certification.

Construction

Cast Iron - Body, Cover - ASTM A126 Class B All screens are Stainless Steel

Operating Pressures and Temperatures

Size

2" - 12"

14" - 20'

2" - 12" Standard Screens

Standard

3/64" perf

1/8" perf

	Dimensions (Inches)								
Inche	Siz	e Prefix	А	В	С	D	Blow Off NPT	Basket Removal Clearance	Shipping Weight (LBS)
2	.0	0200	8 1/8	3 3/4	5	7 1/2	3/4	10	34
2 1/2	2	0250	8 1/4	4 5/16	5 3/8	8	3/4	11	43
3		0300	9 7/8	4	6 1/2	8	3/4	11 1/2	60
4		0400	11 1/2	6 9/16	8	10 1/2	1	17 3/4	120
5		0500	13 1/8	7	8	11 1/2	1	18 5/8	140
6		0600	14 7/8	6 5/8	8 5/8	12	1	18 1/8	164
8		0800	18 11/16	9	11 3/4	15	1	26	330
10		1000	20 1/8	10 1/2	13 3/4	15	1	30 1/4	470
12		1200	26 1/4	13 1/8	16 3/8	17 1/2	1	37 3/4	820
14		1400	30 1/4	14 1/2	23	-	2	46 1/8	1300
16		1600	33 1/8	15 9/16	23 1/4	-	2	49 1/4	1600
18		1800	33 1/8	16 1/2	23 1/4	-	2	55 1/2	2260
20		2000	33 1/8	20 1/8	23 5/8	-	2	61 7/8	2980

Ordering Information

Example: Include full description

0120	Model	Ocreen
<u>(Prefix)</u>	Number	Opening
0400	BF125	125

4" Basket Strainer, Cast Iron, Class 125 ASME Flanges, 1/8" Perf Screen



Toll Free: 1-800-263-8251 Toll Free Fax: 1-800-876-1164 International: 1-905-335-1350 International Fax: 1-905-332-4993 Email: info@sureflowequipment.com www.sureflowequipment.com

Туре

BF125

BF125

BFC125

Size

2" - 3"

4" - 20"



psi @ Temp WOG

200 @ 150 °F

150 @ 150 °F

50 @ 150 °F

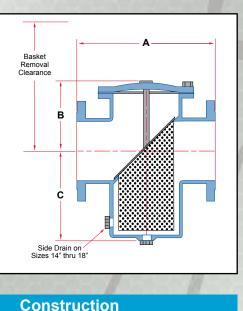
Opening

0.045"

ASME Section VIII, Div 1, Current Edition: U and UM CODE STAMP Available BASKET STRAINERS AST

BF150 / BF150SS - Cast Steel / Cast 316 Stainless Steel

Sure Flow Class 150 ASME Flanged basket strainers are available in Cast Steel and Cast Stainless Steel. The screen is in the form of a basket, with a lifting handle, so that all particulate captured and retained by the screen can be easily removed for disposal.



Notes:

- Must specify if for steam service
- 1" 1 1/2" only available in Stainless Steel

Drain location may differ from image shown

Manufacturer reserves the right to modify dimensions, materials, or design. Consult factory for certification.

25

Carbon Steel - Body, Cover - ASTM A216 Grade WCB Stainless Steel - Body, Cover - ASTM A351 Grade CF8M All screens are Stainless Steel

Size

2" - 18"

1" - 18"

tandard Screens

Standard

3/64" perf

1/8" perf

			Dimensio	ns (Inches)			
Si	ze Prefix	A	В	С	Blow Off NPT	Basket Removal Clearance	Shipping Weight (LBS)
1	0100	6 1/8	2 5/8	3 3/4	1/2	8 3/4	16
1 1/2	0150	6 1/2	3 1/8	4 1/2	1/2	10 3/4	22
2	0200	8 1/8	4	5 3/8	1	13	34
2 1/2	0250	8 3/4	4 7/16	5 3/4	1	13	43
3	0300	9 7/8	5 1/4	7 1/8	1	18	60
4	0400	11 1/2	5 13/16	8 3/8	1	19	120
6	0600	14 7/8	7 1/4	9	1	24	164
8	0800	18 11/16	9 5/8	12 1/8	1	31	330
10	1000	20 1/8	11	14 1/8	1	37	470
12	1200	26 1/4	12 5/8	16 3/4	1	41	820
14	1400	47 1/8	19 3/4	34 3/8	2	72	2520
16	1600	47 1/8	19 3/4	34 3/8	2	72	2640
18	1800	49 1/2	22	58	2	100	2940

C	Ordering Informa	tion	622.024	Operat	ing P
Example: Inc	clude full descripti	on	0.040	Туре	
Size	Model	Screen		BF150	
(Prefix)	Number	Opening		BF150SS	
0400	BF150SS	125			S
4" Basket Strai	ner, Cast Stainless S	teel.		Size	
	E Flanges, 1/8" Perf			1" - 3"	
	,,,,		/	4" - 18"	



Toll Free: 1-800-263-8251 Toll Free Fax: 1-800-876-1164 International: 1-905-335-1350 International Fax: 1-905-332-4993 Email: info@sureflowequipment.com www.sureflowequipment.com



psi @ Temp

WOG

285 @ 100 °F

275 @ 100 °F

Opening

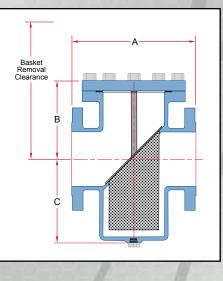
0.045"

ASME Section VIII, Div 1, Current Edition: U and UM CODE STAMP Available CAST BASKET STRAINERS

BF300 / BF300SS - Cast Steel / Cast 316 Stainless Steel



Sure Flow Class 300 ASME Flanged basket strainers are available in Cast Steel and Cast Stainless Steel. The screen is in the form of a basket, with a lifting handle, so that all particulate captured and retained by the screen can be easily removed for disposal.



Construction

Must specify if for steam service

Notes:

Manufacturer reserves the right to modify dimensions, materials, or design. Consult factory for certification.

Carbon Steel - Body, Cover - ASTM A216 Grade WCB Stainless Steel - Body, Cover - ASTM A351 Grade CF8M All screens are Stainless Steel

	Dimensions (Inches)									
	Size		A	В		Blow Off NPT	Basket	Shipping		
1	Inches	Prefix	A	D	С		Removal Clearance	Weight (LBS)		
Γ	2	0200	8 1/2	5 7/16	5 3/8	1	13 1/4	45		
Γ	2 1/2	0250	8 11/16	6 7/16	5 3/4	1	15 3/8	65		
	3	0300	9 9/16	7	7 1/8	1	17 5/8	81		
1	4	0400	11 3/4	8 3/16	8 3/8	1	21	135		
Γ	6	0600	14 3/4	9 15/16	9 1/8	1	23 3/4	235		
E	8	0800	18 1/8	11 5/8	12 1/4	1	29 1/8	440		

For BF300 10-inch size and BF300 12-inch size:

BW300 10-inch size and BW300 12-inch size Fabricated Basket Strainers are used.

Ordering Information

Example: Include full description

Size (Prefix)

0400

<u>Number</u>

Model

BF300SS

Screen

Opening 125

4" Basket Strainer, Cast Stainless Steel, Class 300 ASME Flanges, 1/8" Perf Screen



 Operating Pressures and Temperatures

 Type
 Size
 psi @ Temp WOG

 BF300
 2" - 8"
 740 @ 100 °F

 BF300SS
 2" - 8"
 720 @ 100 °F

	Standard Screens		
Size	Standard	Opening	
2" - 3"	3/64" perf	0.045"	
4" - 8"	1/8" perf	0.125"	

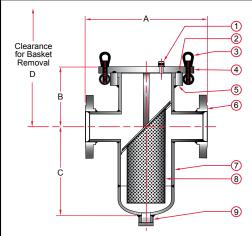


FABRICATED BASKET STRAINERS

BWEB150 - Carbon Steel BWEB150SS - Stainless Steel

With Quick Opening Eye Bolts

Sure Flow Fabricated Flanged Basket Strainers were initially developed for the petrochemical market. With continuous success they have now become a standard product available off the shelf in most sizes. The unique quickopening closure and venting allows the field operator, in a timely and safe fashion, to remove the basket for cleaning. An o-ring seal provides positive sealing of the cover.



Notes:

- Higher ASME pressure ratings available
- Larger sizes available

Manufacturer reserves the right to modify dimensions, materials, or design. Consult factory for certification.

	Construction								
Item	Item 1 2 3 4 5 6 7 8 9								
Descriptic	J Vent Assembly	O-Ring	Quick Open Eye Bolts	Cover Plate	Ring Flange	Outlet Nozzle	Body Assembly	Basket	Drain Assembly

			Dimensions (Inches)		
	Size		Δ	В	0	D
Inches	Prefix	Body	A	D	С	D
2	0200	6	12	7	11	22
2 1/2	0250	6	12	7 1/2	11	25
3	0300	6	12	7 7/8	13	26
4	0400	8	14 7/8	8 5/8	13	27
5	0500	8	14 7/8	9 3/8	17	31 1/2
6	0600	10	18 3/4	10 5/16	20	36
8	0800	12	20 1/8	11 7/8	23	40 3/4
10	1000	14	25 3/8	13 1/4	26	46
12	1200	16	27 5/8	16 5/16	29	55
14	1400	18	29 1/8	17 3/8	32	60
16	1600	20	33 5/8	19	34	64
18	1800	24	38 5/8	20 3/4	39	70
20	2000	24	38 5/8	21 5/8	39	72
24	2400	30	46	24 5/8	45	83

Ordering Information

Model

Example: Include full description

Size (Prefix)

0200

Number

BWEB150SS 045

Screen

Opening

Operating Pressures and Temperatures							
Type Size psi @ Temp WOG							
BWEB150	2" - 24"	100 @ 150 °F					
BWEB150SS 2" - 24" 100 @ 150 °F							

2" Basket Strainer, Stainless Steel, Class 150 ASME Flanges, 3/64" Perf Screen





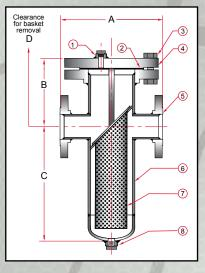
ASME Section VIII, Div 1, Current Edition: U and UM CODE STAMP Available ASME Section VIII, Div 1, Current Edition: U and UM CODE STAMP Available ABRICATED BASKET STRAINERS

bett to fi pre incl with

BW150 / BW300 - Carbon Steel BW150SS / BW300SS - Stainless Steel

Sure Flow Fabricated Flanged Basket Strainers can be designed to your specific application. Strainers are available in Carbon Steel and Stainless Steel. 2" to 24" pipe sizes in Class 150 and Class 300 are available. ASME flanges are standard, with the capability to supply larger pipe sizes and/or higher ASME pressure ratings. Basket size can be tailored to hold sufficient solids for the required time

between clean-outs. Flange sizes can be selected to fit existing piping, or to achieve the required clean pressure drop. Maintenance reducing features include Automatic Flush and Hinged Cover, with or without Davit Assembly.



Notes:

- Higher ASME pressure ratings available
- Larger sizes available

Manufacturer reserves the right to modify dimensions, materials, or design. Consult factory for certification.

Construction								
Item	1	2	3	4	5	6	7	8
Description	Vent Assembly	Gasket	Bolting	Cover	Inlet / Outlet Flange	Body Assembly	Basket	Drain Assembly

	Dimensions (Inches)										
		Size		А		E	В)	[C
	Inches	Prefix	Body	150	300	150	300	150	300	150	300
	2	0200	6	14	14	7	9	12	12	23	26
	2 1/2	0250	6	15	15	8	9	12 1/2	12 1/2	24	26
	3	0300	6	15	15	8	9	12 1/2	12 1/2	24	26
	4	0400	8	16	16	8 1/4	9 1/2	14	14	28	28
	5	0500	10	16	17 1/2	9 1/2	11	15	15	32	33 1/2
	6	0600	10	20	21	9 1/2	11	17	17	34	33 1/2
1	8	0800	12	22	23	11	14	21	21	41	42 1/2
	10	1000	16	32	33	14	14 1/2	25	25	47 1/2	49
	12	1200	18	35	36	14 1/2	18	28	28	53	54 1/2
	14	1400	20	37	38	15 3/4	19	33	33	61	62 3/4
	16	1600	24	42	43	18 1/4	22	36	36	63	69 3/4
	18	1800	24	42	43	18 1/4	22	39	36	70	71 3/4
	20	2000	30	43	50	23 1/4	28	44	44	82	84 1/2
L	24	2400	36	52	53	27 1/4	31	60	60	98	106 1/2

Ordering Information

Example: Ind	clude full description	on
Size	Model	Screen
(Prefix)	Number	Opening
0800	BW15088	125

Operating Pressures and Temperatures								
Туре	Size	psi @ Temp Steam	psi @ Temp WOG					
BW150	2" - 24"	150 @ 366 °F	285 @ 100 °F					
BW150SS	2" - 24"	150 @ 366 °F	275 @100 °F					
BW300	2" - 24"	300 @ 422 °F	740 @ 100 °F					
BW300SS	2" - 24"	300 @ 422 °F	720 @100 °F					

8" Basket Strainer, Stainless Steel, Class 150 ASME Flanges, 1/8" Perf Screen





FABRICATED BASKET STRAINERS



Notes:

- Higher ASME pressure ratings available
- Sizes 8" and up come standard with flat bottom
- Larger sizes available

Manufacturer reserves the right to modify dimensions, materials, or design. Consult factory for certification.

Construction								
Item	1	2	3	4	5	6	7	8
Description	Vent Assembly	Gasket	Bolting	Cover	Inlet / Outlet Flange	Body Assembly	Basket	Drain Assembly

A

3

4

5

6 7

8

	Dimensions (Inches)										
	Size		А	В	С	D					
Inches	Prefix	Body			C C	U					
2	0200	6	18 3/8	10 7/16	12	28					
2 1/2	0250	6	18 3/8	10 1/2	12	28					
3	0300	6	23 7/8	10 3/4	15 3/4	31 1/2					
4	0400	8	23 7/8	12 3/16	17 3/8	38					
5	0500	8	28	14	17 3/8	40					
6	0600	10	29 7/8	14 7/8	21 3/8	42 1/2					
8	0800	12	37	15 7/8	23 3/8	50 1/4					
10	1000	16	42 1/2	20	27 1/4	57 1/2					
12	1200	18	44	22 7/8	30 3/8	66					
14	1400	20	46	25	35	72					
16	1600	24	54	27 3/4	42 1/4	85					
18	1800	24	57	30	47	90 1/2					
20	2000	30	60	34	50	98					
24	2400	36	68	38	54	112					

Ordering Information

Example: Ind	clude full description	n
Size	Model	Screen
(Prefix)	Number	Opening
0400	BW600SS	125

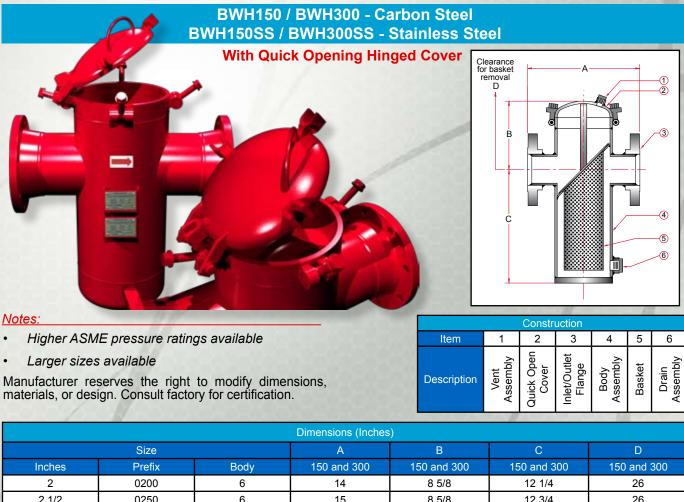
Operating Pressures and Temperatures							
Туре	Size	psi @ Temp Steam	psi @ Temp WOG				
BW600	2" - 24"	600 @ 489 °F	1480 @ 100 °F				
BW600SS 2" - 24" 600 @ 489 °F 1440 @ 100 °F							

4" Basket Strainer, Stainless Steel, Class 600 ASME Flanges, 1/8" Perf Screen.





FABRICATED BASKET STRAINERS



2 1/2	0250	6	15	8 5/8	12 3/4	26
3	0300	6	15	8 5/8	12 3/4	26
4	0400	8	16	9 1/2	14 5/16	28
5	0500	10	16	11 1/4	15 5/8	32
6	0600	10	20	11 1/4	17 3/8	34
8	0800	12	22	13	21 5/8	42
10	1000	16	32	15 3/4	25 7/8	50
12	1200	18	35	17 3/4	28	56
14	1400	20	37	19 3/4	34 1/8	65
16	1600	24	42	23 1/4	36	67
18	1800	24	42	23 1/4	40 1/4	76
20	2000	30	43	27 3/4	45 1/8	82
24	2400	36	52	27 3/4	61 1/2	102

Ordering Information

Example: Include	full	description	
01			~

1200	BWH300SS	125
(Prefix)	Number	Opening
Size	Model	Screen

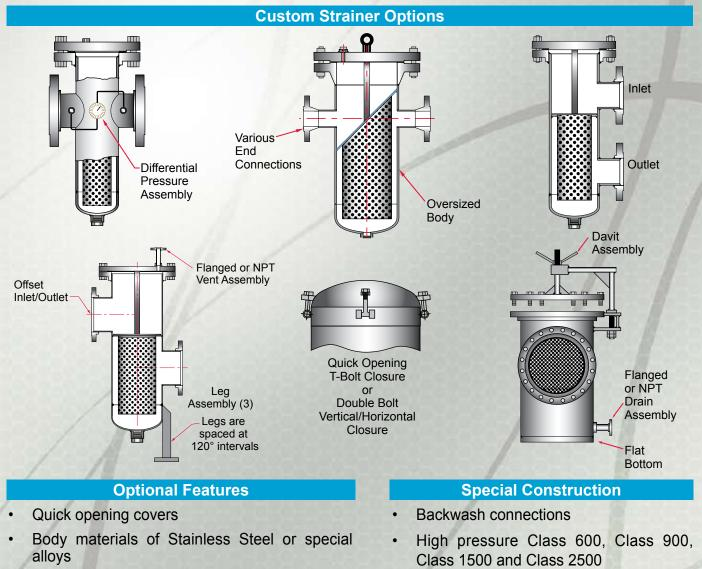
Operating Pressures and Temperatures						
Туре	Size	psi @ Temp Steam	psi @ Temp WOG			
BWH150	2" - 24"	150 @ 366 °F	285 @ 100 °F			
BWH150SS	2" - 24"	150 @ 366 °F	275 @100 °F			
BWH300	2" - 24"	300 @ 422 °F	740 @ 100 °F			
BWH300SS	2" - 24"	300 @ 422 °F	720 @100 °F			

12" Basket Strainer, Stainless Steel, Class 300 ASME Flanges, 1/8" Perf Screen, Hinged Cover





FABRICATED BASKET STRAINERS



- Custom Baskets of 316SS, Monel, and special alloys
- Davit Assembly
- Various end connections available including Weld Neck Flanges, Socket Weld and Ring Type Joint connections
- Larger sizes available
- Single or multiple baskets
- Oversized body design to reduce pressure drop
- Automatic air vent
- Pressure gauges or differential pressure switches
- Special internal and external coatings
- Many codes and designs are available



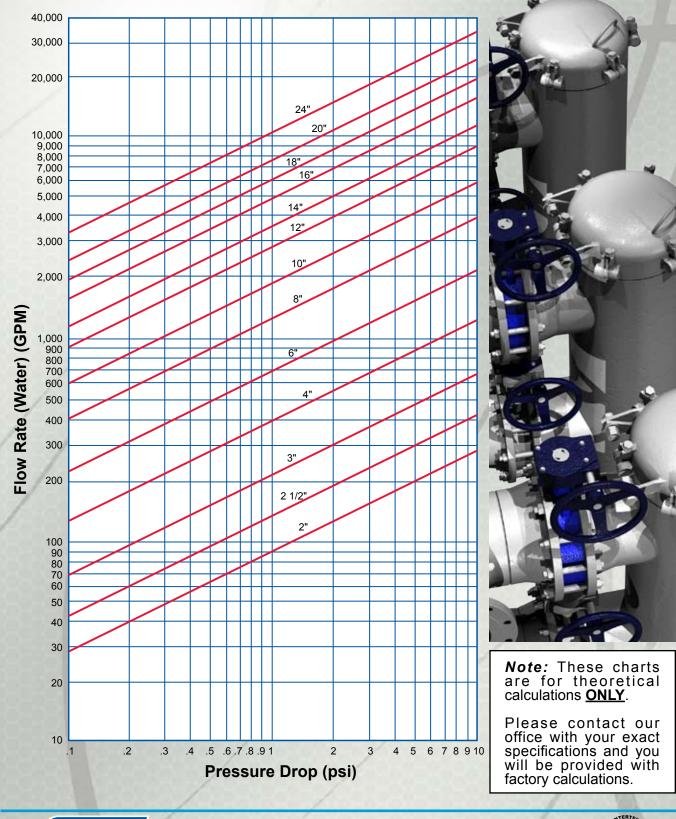
Sure flow Equipment Inc. Toll Free: 1-800-263-8251 Toll Free Fax: 1-800-876-1164 International: 1-905-335-1350 International Fax: 1-905-332-4993 Email: info@sureflowequipment.com www.sureflowequipment.com



Special perf or mesh as low as 5 microns

FABRICATED BASKET STRAINERS

Flow Rate Vs. Pressure Drop (Clean Screen)





Sure flow

Equipment Inc.



FABRICATED DUAL BASKET STRAINERS

Cast Iron, Carbon Steel, Stainless Steel

Sure Flow Dual Basket Strainers are an innovative and economical alternative to conventional Duplex Strainers. Dual Basket Strainers are designed for applications where flow cannot be interrupted to service the strainer basket. Rather than stopping the line to clean and replace the basket, the Dual Basket Strainer allows for flow to be redirected through a second basket while the initial basket is serviced. The changeover is accomplished by use of a handwheel (or lever) operator on a Buna lined (standard) butterfly valve. This arrangement provides a bubble-tight shut off between basket chambers, essential for use in gas or negative head pump suction systems. Standard units are available in Cast Iron with Class 125 ASME flanged connections as well as in Carbon or Stainless Steel with Class 150 ASME flanged connections. Selecting a Sure Flow Fabricated Dual Basket Strainer allows for pressure ratings, basket sizes and flange sizes to be customized in order to

meet specific design requirements. Additions are available for Dual Basket Strainers such as automatic air vents, quick opening covers, special internal coatings, back wash connections and more. Our staff will help select the best Sure Flow Dual Basket Strainer for each unique application

> Sure Flow Model BDB Dual Basket Strainers are a bolted design. The standard version comes in Cast Iron material with Class 125 flanged connections and is available in sizes 2" through 18". Baskets can be supplied with bolted or quick release clamp covers.

Sure Flow Model DB Dual Basket Strainers are a welded design. They are a very economical alternative to standard uni-casting Duplex Strainers. They are available in Carbon and Stainless Steel materials. These strainers are custom fabricated allowing for many options. The strainers are available in up to Class 2500 ASME pressure ratings. The included valves can be selected to suit the application for which the strainer is required.

Sure flow

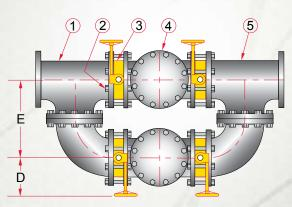
Equipment Inc.

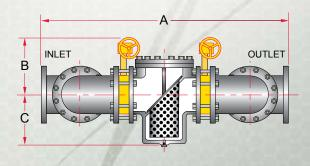




FABRICATE RAINERS

Type BDB - Bolted Dual Basket Strainer **Cast Iron**





	Dimensions (Inches)						
Size			0)	F		
Inches	Prefix	A	В	С	D	E	
2	0200	29 1/2	11	5	6	9 1/8	
2 1/2	0250	31 7/8	11	5 3/8	6	10 1/8	
3	0300	35 1/2	11	6 1/2	6	11 1/8	
4	0400	41 5/8	11 7/8	8	6	13 1/8	
5	0500	47 1/2	11 7/8	8	6 1/8	15 1/8	
6	0600	52	11 11/16	8 5/8	6 1/8	16 1/8	
8	0800	61	17 1/16	11 3/4	9	18 1/8	
10	1000	70 3/4	10 1/2	13 3/4	11	22 1/8	
12	1200	83	13 1/16	16 3/8	11	24 1/8	
14	1400	96 1/2	15 11/16	22 3/8	11	28 1/8	
16	1600	104 3/4	16 11/16	23 5/8	11	30 1/8	
18	1800	123 3/4	27 7/16	28	11	33 1/8	
20	2000	124	29 11/16	32	11	36 1/8	
24	2400	141 3/4	32 7/8	32 3/8	11	44 1/8	
Larger sizes are available.							

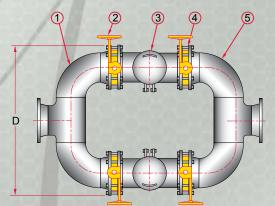
Notes:

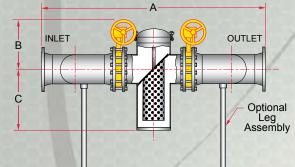
Description Item Inlet Manifold 1 2 Bolting 3 Butterfly Valves 4 Strainers 5 Outlet Manifold

Also available is our model BDBC125 with clamp covers. Consult factory for details.

Manufacturer reserves the right to modify dimensions, materials, or design. Consult factory for certification.

Type DBH150 / DBH150SS - Fabricated Dual Basket Strainer **Carbon Steel, Stainless Steel**





	Dimensions (Inches)							
S	Size A B		С	D				
Inches	Prefix	~	D	C	U			
2	0200	36 3/8	10 7/8	12 1/4	15			
2 1/2	0250	40 5/8	11 3/8	12 3/4	18			
3	0300	42 1/2	11 5/8	12 3/4	20 1/4			
4	0400	48 3/8	12 3/8	14 5/16	25 1/4			
6	0600	61 5/8	13 1/2	17 3/8	34 1/4			
8	0800	72 3/4	17 3/4	21 5/8	43 1/2			
10	1000	90 1/2	18 7/8	25 7/8	53			
12	1200	103 1/8	20 1/2	28	63			
14	1400	111 5/8	23 1/2	34 1/8	71			
16	1600	126	29	36	79 1/2			
18	1800	135 1/2	30	40 1/4	88			
20	2000	145 3/4	32	45 1/8	97 1/2			
24	2400	171 7/8	36	61 1/2	114			

Larger sizes are available.

	Construction	
Item	Description	
1	Inlet Manifold	Mataa
2	Butterfly Valves	<u>Notes:</u>
3	Strainers	Manufa
4	Check Valves	dimensi
5	Outlet Manifold	factory

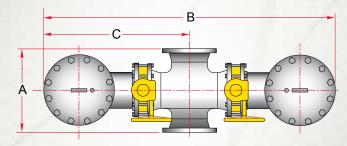
Manufacturer reserves the right to modify dimensions, materials, or design. Consult actory for certification.

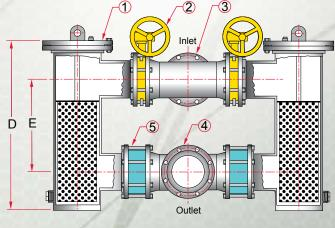




ASME Section VIII, Div 1, Current Edition: U and UM CODE STAMP Available FABRICATED DUAL BASKET STRAINERS

DB150 - Short Face to Face Dual Basket Assembly





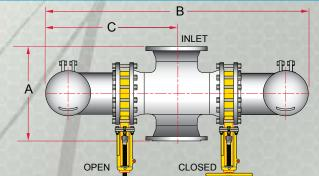
Dimensions (Inches)							
Size						_	
Inches	Prefix	A	В	С	D	E	
2	0200	10	35 3/8	17 11/16	21	10	
2 1/2	0250	11 1/2	37 1/8	18 9/16	22 1/2	10	
3	0300	12 1/4	38 1/4	19 1/8	23	10	
4	0400	14 1/4	45 1/8	22 9/16	27 1/2	11	
5	0500	16 3/4	52 7/8	26 7/16	30	12	
6	0600	18 1/4	54 7/8	27 7/16	32	13	
8	0800	22	64 3/8	32 3/16	37	15	
10	1000	25	74	37	42	18	
12	1200	29	83 1/2	41 3/4	47 1/2	21	
14	1400	32	91 5/8	45 13/16	52	23	
16	1600	34	97 7/8	48 15/16	54	25	
18	1800	38	108 7/8	54 7/16	60	27	
20	2000	41 3/8	123 5/8	61 13/16	65	29	
24	2400	46	144	77	74	34	

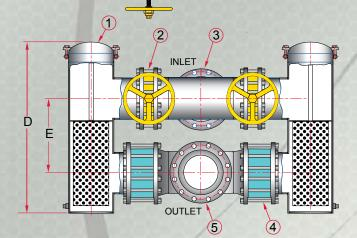
Larger sizes are available.

Construction			
Item Description			
1	Strainer Assemblies		
2 Butterfly Valves			
3 Inlet Manifold			
4	Outlet Manifold		
5 Check Valves			

Notes: Manufacturer reserves the right to modify dimensions, materials, or design. Consult factory for certification.

DBH150 - Knife Gate Operated Dual Basket Assembly





Dimensions (Inches)						
Size		А	В	С	D	Е
Inches	Prefix	Ŕ	Б	0	ם	L
2	0200	10	33 1/2	16 3/4	23 5/8	10
2 1/2	0250	11 1/2	35	17 1/2	24 5/8	10
3	0300	12 1/4	37 1/8	18 9/16	24 7/8	10
4	0400	14 1/4	39 1/2	19 3/4	27 5/8	11
5	0500	16 3/4	47	23 1/2	30	12
6	0600	18 1/4	50 3/8	25 3/16	32	13
8	0800	22	61	30 1/2	37 3/8	15
10	1000	25	70	35	43 5/8	18
12	1200	29	79 1/4	39 5/8	50	21
14	1400	32	87	43 1/2	54 5/8	23
16	1600	34	94	47	60 5/8	25
18	1800	38	102	51	65	27
20	2000	41 3/8	117 3/4	58 7/8	71	29
24	2400	46	134 1/2	67 1/4	80 5/8	34

Larger sizes are available.

Construction Description Quick Open Strainer Assembly

Knife Gate Valves

Inlet Manifold

Check Valves

Outlet Manifold

2

3

4

5

<u>Notes:</u>

Manufacturer reserves the right to modify dimensions, materials, or design. Consult factory for certification.



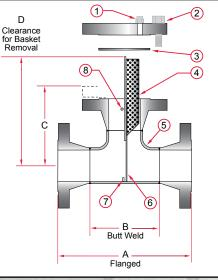


ASME Section VIII, Div 1, Current Edition: U and UM CODE STAMP Available

FABRICATED TEE STRAINERS

TW150 / TW300 - Carbon Steel TW150SS / TW300SS - Stainless Steel





Notes:

- Higher ASME pressure ratings available
- Larger sizes available

Manufacturer reserves the right to modify dimensions, materials, or design. Consult factory for certification.

			Con	structior	ו			
Item	1	2	3	4	5	6	7	8
Description	Vent Assembly	Bolting	Gasket	Basket Assembly	Body Assembly	Body Ring	Screen Guide	Cross Bar

	Dimensions (Inches)									
Si	ze	ļ	٩	E	В		С		D	
Inches	Prefix	150	300	150	300	150	300	150	300	
2	0200	10	10 1/2	5	5	5 7/8	6 1/4	13	13	
2 1/2	0250	11 1/2	12	6	6	6 3/4	7 1/8	13	13	
3	0300	12 1/4	13	6 3/4	6 3/4	7 3/16	7 3/4	14	14	
4	0400	14 1/4	15	8 1/4	8 1/4	8 3/16	8 7/8	16	16	
5	0500	16 3/4	17 1/2	9 3/4	9 3/4	9 7/16	10 1/4	19	19	
6	0600	18 1/4	19	11 1/4	11 1/4	10 1/4	11 1/16	22	22	
8	0800	22	22 3/4	14	14	12 1/4	13 1/8	25	25	
10	1000	25	26 1/4	17	17	13 13/16	15 1/8	29	29	
12	1200	29	30 1/4	20	20	15 7/8	17 1/4	31	31	
14	1400	32	33 1/4	22	22	17 1/2	18 7/8	38	38	
16	1600	34	35 1/2	24	24	18 9/16	20 1/8	41	41	
18	1800	38	39 1/2	27	27	20 11/16	22 1/4	46	46	
20	2000	41 3/8	42 3/4	30	30	22 9/16	24	51	51	
24	2400	46	47 1/4	34	34	25	26 1/2	56	56	

Ordering Information

Example: Inc	lude full descript	ion
Size	Model	Screen
(Prefix)	Number	Opening
2400	TW300	125

Operating Pressures and Temperatures							
Туре	Size	psi @ Temp Steam	psi @ Temp WOG				
TW150	2" - 24"	150 @ 366 °F	285 @ 100 °F				
TW150SS	2" - 24"	150 @ 366 °F	275 @100 °F				
TW300	2" - 24"	300 @ 422 °F	740 @ 100 °F				
TW300SS	2" - 24"	300 @ 422 °F	720 @100 °F				

24" Tee Strainer, Carbon Steel, Class 300 ASME Flanges, 1/8" Perf Screen.





TWH150 / TWH300 - Carbon Steel TWH150SS / TWH300SS - Stainless Steel

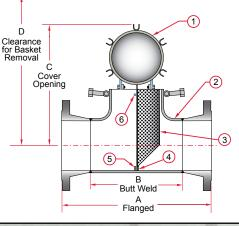
ASME Section VIII, Div 1, Current Edition: U and UM CODE STAMP Available



With Quick Opening Hinged Cover

ABRICATED

The Sure Flow Tee Strainer is a custom fabricated compact strainer. It is designed to remove foreign particles from pipelines. Sure Flow Tee Strainers provide the ultimate protection for pumps, valves, and other related equipment. The Sure Flow Tee Strainer can be fabricated to meet your specifications.



TRAINERS

The standard Sure Flow Tee Strainer is constructed of Carbon or

Stainless Steel material. Sure Flow also has vast experience in fabricating these strainers from Chrome-Moly material. Other materials, end connections and accessories are available.

Notes:

- Higher ASME pressure ratings available
- Larger sizes available

Manufacturer reserves the right to modify dimensions, materials, or design. Consult factory for certification.

		Constru	iction			
Item	1	2	3	4	5	6
Description	Quick Open Hinge Cover	Body Assembly	Basket	Body Ring	Screen Guide	Cross Bar

Operating Pressures and Temperatures

Steam

150 @ 366 °F

150 @ 366 °F

300 @ 422 °F

300 @ 422 °F

Dimensions (Inches)								
/	S	ize	ļ	A		В	C	D
	Inches	Prefix	150	300	150	300	С	U
	6	0600	18 1/4	19	11 1/4	11 1/4	15 1/2	22
Γ	8	0800	22	22 3/4	14	14	19 1/4	25
1	10	1000	25	26 1/4	17	17	23 1/4	29
1	12	1200	29	30 1/4	20	20	26 7/8	31
	14	1400	32	33 1/4	22	22	29 3/8	38
	16	1600	34	35 1/2	24	24	32 3/8	41
E	18	1800	38	39 1/2	27	27	36 15/16	46
	20	2000	41 3/8	42 3/4	30	30	40 5/8	51
	24	2400	46	47 1/4	34	34	47 1/8	56

Ordering Information

Example: Ind	clude full description	on /
Size	Model	Screen
(Prefix)	Number	Opening
2000	TWH150	125

20" Tee Strainer, Carbon Steel, Class 150 ASME Flanges, 1/8" Perf Screen, Hinged Cover



Toll Free: 1-800-263-8251 Toll Free Fax: 1-800-876-1164 International: 1-905-335-1350 International Fax: 1-905-332-4993 Email: info@sureflowequipment.com www.sureflowequipment.com

Size

6" - 24"

6" - 24"

6" - 24"

6" - 24"

Туре

TWH150

TWH150SS

TWH300

TWH300SS



psi @ Temp

WOG

285 @ 100 °F

275 @100 °F

740 @ 100 °F

720 @100 °F

ASME Section VIII, Div 1, Current Edition: U and UM CODE STAMP Available

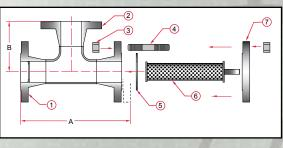
FABRICATED TEE STRAINERS

TWA150 / TWA300 - Carbon Steel TWA150SS / TWA300SS - Stainless Steel





The Sure Flow TWA Strainer is similar to the standard Tee strainer except thatitis designed for angled flow. The Strainer can



be fabricated with a standard bolted cover or a quick opening hinged cover (TWHA). The Sure Flow TWA Strainer can be fabricated to meet your specifications. The standard Strainer is constructed of Carbon or Stainless Steel material. Sure Flow also has vast experience in fabricating these strainers from Chrome-Moly material. Other materials, end connections and accessories are available.

ivotes:			1.	
	IN	ο	ιe	S.

- Higher ASME pressure ratings available
- Larger sizes available

Manufacturer reserves the right to modify dimensions, materials, or design. Consult factory for certification.

		С	onstruct	ion			
Item	1	2	3	4	5	6	7
Description	Inlet Flange	Outlet Flange	Hex Nuts	Studs	Gasket	Basket Assembly	Cover

Dimensions (Inches)						
Si	ze		A		В	
Inches	Prefix	150	300	150	300	
2	0200	10 7/8	11 1/2	5	5 1/4	
2 1/2	0250	12 1/2	13 1/8	5 3/4	6	
3	0300	13 5/16	14 1/4	6 1/8	6 1/2	
4	0400	15 5/16	16 3/8	7 1/8	7 1/2	
5	0500	17 13/16	19	8 3/8	8 3/4	
6	0600	19 3/8	20 9/16	9 1/8	9 1/2	
8	0800	23 1/4	24 1/2	11	11 3/8	
10	1000	26 5/16	28 1/4	12 1/2	13 1/8	
12	1200	30 3/8	32 3/8	14 1/2	15 1/8	
14	1400	33 1/2	35 1/2	16	16 5/8	
16	1600	35 9/16	37 7/8	17	17 3/4	
18	1800	39 11/16	42	19	19 3/4	
20	2000	43 3/16	45 3/8	20 3/4	21 3/8	
24	2400	48	50 1/8	23	23 5/8	

Ordering Information

Example: Inc	lude full descripti	on
Size	Model	Screen
<u>(Prefix)</u>	Number	Opening
1000	TWA150	125

	Operating Pressures and Temperatures								
	Туре	Size	psi @ Temp Steam	psi @ Temp WOG					
	TWA150	2" - 24"	150 @ 366 °F	285 @ 100 °F					
	TWA150SS	2" - 24"	150 @ 366 °F	275 @100 °F					
ſ	TWA300	2" - 24"	300 @ 422 °F	740 @ 100 °F					
	TWA300SS	2" - 24"	300 @ 422 °F	720 @100 °F					

10" Tee Strainer, Carbon Steel, Class 150 ASME Flanges, 1/8" Perf Screen.






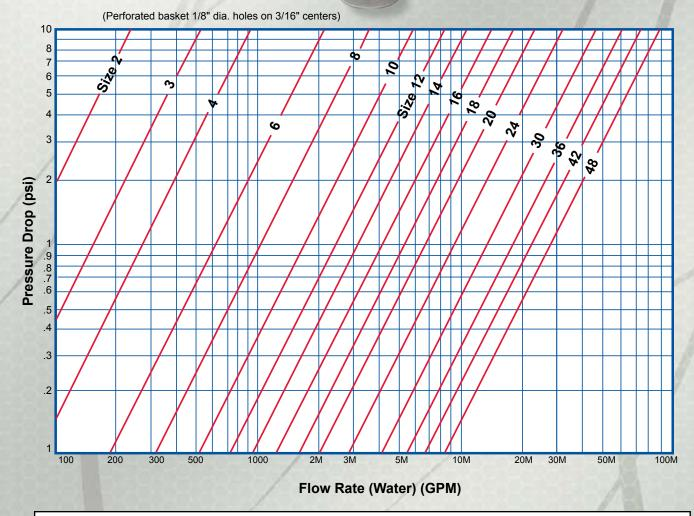
FABRICATED TEE TYPE STRAINERS

Flow Rate Vs. Pressure Drop (Clean Screen)

For Liquids more viscous than water or where wire cloth liner is added, multiply the pressure drop in charts by:

	Correction Factors						
Viscosity	Perforated	Perforat	ed with Wi	ire Cloth			
(SSU)	(1/8" Holes)	40 Mesh	60 Mesh	80 Mesh			
30	1.00	1.32	1.53	1.62			
270	1.30	1.61	1.83	2.00			
385	1.44	1.76	2.00	2.20			
500	1.58	1.92	2.13	2.41			
1,000	1.66	2.22	2.41	2.63			
2,000	1.86	2.41	2.72	2.91			





Note: These charts are for theoretical calculations <u>ONLY</u>. Please contact our office with your exact specifications and you will be provided with factory calculations.





FABRICATED SANITARY BASKET STRAINERS

Model - BW150SSTRI / BWA150SSTRI

Manufactured from 316 Stainless Steel and polished to 25 Ra with Teflon cover gaskets. Sure Flow Try Clamp Basket Strainers are intended for applications where frequent, thorough cleaning is required between every batch of product. Screening elements include perforation, mesh or wedge wire. Sanitary pressure gauge ports are available for mounting diaphragm seals.

Note: Other cover gasket material available upon request.

Dimensions (Inches)								
	Size		А	А В С		D	Е	F
Inches	Prefix	Body		D	0	U		1
1/2	0050	4	7	3 1/2	6	3 1/2	2 1/2	3 1/2
3/4	0075	4	7	3 1/2	6	3 1/2	2 1/2	3 1/2
1	0100	4	7	3 1/2	6	3 1/2	2 1/2	3 3/4
1 1/2	0150	4	7	3 1/2	6	3 1/2	2 1/2	3 3/4
2	0200	4	7	3 1/2	6	3 1/2	3	4
2 1/2	0250	4	7	3 1/2	6	3 1/2	3 1/2	4 1/2
3	0300	6	10	5	11	5	5	6
4	0400	6	10	5	11	5	5	6

Larger sizes available.

Manufacturer reserves the right to modify dimensions, materials, or design. Contact factory for certification.

Ordering Information

Example: Include full description

Size (Prefix) 0200 Model <u>Number</u> BW150SSTRI

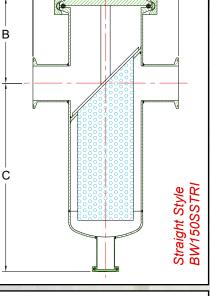
Opening 125

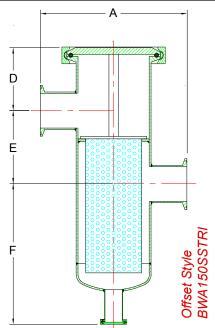
Screen

Basket Strainer, Stainless Steel, 2" Sanitary Try Clamp with 1/8" Perf Screen.









FABRICATED SANITARY DUPLEX STRAINERS

Model - DB150SSTRI

The Sure Flow Equipment Try Clamp Duplex Strainer performs the same function as an industrial Duplex Strainer. The configuration can be changed to meet the specific application requirements.



		Dimensi	ons (Inches)	
	Size Inches Prefix		А	В
P			4	D
	1/2	0050	24	6
	3/4	0075	25	6
	1	0100	27	6
	1 1/2	0150	29	6
1	2	0200	32	6
	2 1/2	0250	34	6
	3	0300	38	11

Larger sizes available.

Manufacturer reserves the right to modify dimensions, materials, or design. Contact factory for certification.

Ordering Information

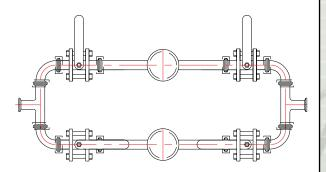
Example: Include full description

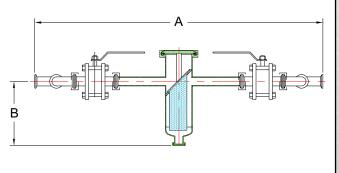
Size	Model	Screen
(Prefix)	Number	Opening
0250	DB150SSTRI	125

Sure flow

Dual Basket Strainer, Stainless Steel, 2 1/2" Sanitary Try Clamp with 1/8" Perf Screen.









CUSTOM STRAINER SCREENS

Custom Engineered Strainers, Screens and Baskets

Sure Flow Equipment offers a wide assortment of screen types to meet all your filtration or screening needs. Over the course of the last two decades we have manufactured Cone/Conical Strainers, Basket/Hat Strainers, Reverse/Straight Flow Strainers, Plate Strainers, Media Retention Nozzles, Resin

Traps, Submerged Intake Screens, Foot Valve Screens, Wedge Wire Screens, Multiple Layer Screens and many more custom styles.

The woven screen can be supplied in a perforated material, or for finer filtration, in a mesh material. These choices include Stainless Steel, Alloy 20, Titanium, Hastelloy, Monel or any other exotic material.

Not all applications are suitable for off the shelf items. At Sure Flow



Equipment we are well equipped to design a strainer that will meet your specific needs and can offer countless options for your custom filter, custom screen or custom strainer. Just give us a drawing or your working conditions and we will produce a design and manufacture to your requirements.

Quad Reverse Cone Strainer

This Custom Engineered Strainer accomplishes fine mesh filtration by compressing the effective flow area of a 20 foot long Cone Strainer into a compact 4 foot Strainer. The Quad Reverse Cone Strainer is simple to clean, conserves space and with an open area of 300% this Stainless Steel Strainer provides exceptional flow filtration design and functionality.

Sure flow

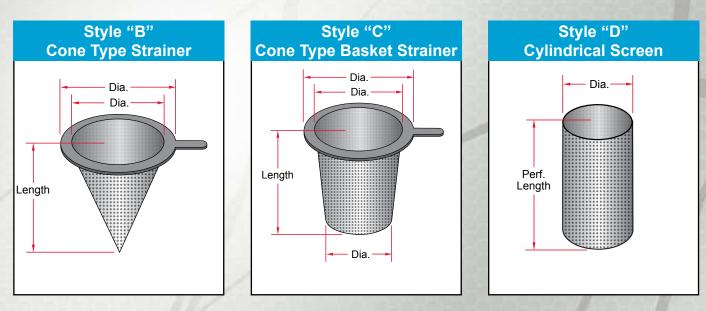
Equipment Inc.

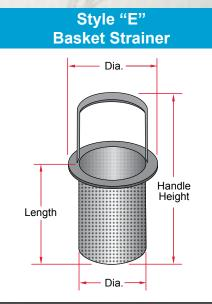






CUSTOM STRAINER SCREENS





When ordering specify:

- Pipe Size
- Pressure Rating/Flange Rating
- Perforation or Mesh size
- Material
- Style Cone, Basket, etc.
- Direction of flow Straight or Reverse
- Percentage of open area or length



Sure Row

Toll Free: 1-800-263-8251 Toll Free Fax: 1-800-876-1164 International: 1-905-335-1350 International Fax: 1-905-332-4993 Email: info@sureflowequipment.com www.sureflowequipment.com

Style "F"

Basket Strainer

Dia.

We manufacture Strainer Baskets, Screens, Tubes, Cones and Tee Strainers in Stainless Steel, Monel,

Titanium and other exotic metals. Sure Flow

Equipment Inc. can customize baskets to fit your

Please send us your prints, samples or simply give

us your requirements and specifications and let us

Custom product not subject to return, credit

Handle Height

> Perf. Length

unique requirements.

or refund

design the strainer for you.


Ring

Perf.

Length



PERFORATED MATERIAL AND MESH



Mesh to Inch to Micron Conversion Chart

Meshes/Lineal Inch US and ASTM	Actual Opening		
Std. Sieve No.	Inches	Microns	
10	.075	1905	
12	.060	1524	
14	.051	1295	
16	.045	1143	
18	.039	991	
20	.034	864	
24	.028	711	
30	.020	508	
35	.018	457	
40	.015	381	
50	.011	279	

Sure flow

Equipment Inc.

Meshes/Lineal Inch US and ASTM	Actual (Opening	
Std. Sieve No.	Inches	Microns	
60	.009	229	
70	.008	203	
80	.007	178	
100	.006	152	į
120	.0046	117	
130	.0043	109	
140	.0042	107	
150	.0041	104	
160	.0038	97	
170	.0035	89	
180	.0033	84	

Meshes/Lineal Inch US and ASTM	Actual Opening			
Std. Sieve No.	Inches	Microns		
200	.0029	74		
250	.0024	61		
300	.0018	46		
400	.0015	38		
120 x 400	.0016	40		
80 x 700	.0012	30		
200 x 600	.0010	25		
165 x 1400	.0007	17		
200 x 1400	.0004	10		
325 x 2300	.0002	5		
	100 C			





Cast Iron, Cast Steel, Cast 316 Stainless Steel, Cast Bronze Threaded (T) and Flanged (F) • Sizes 3/4" to 4"

Type D125CIT & D125CIF Cast Iron; D150TCS & D150FCS Cast Steel; D150TSS & D150FSS Cast 316 Stainless Steel: D150TBZ & D150FBZ Cast Bronze



A minimum of parts, easily replaced, makes service a snap. Exploded view shows simplicity of design.




The Sure Flow Duplex Strainer removes dirt and debris from pipelines and protects sensitive system components. The duplex features a design that makes strainer basket servicing a no-hassle operation. The duplex keeps the chamber from overflowing during service. This gives you time to clean or replace the strainer basket without ever having to worry about leakage and overflow. And ... without overflow, there's no need to clean up after servicing the strainer basket.

A unique flow diverter valve cartridge design isolates the two strainer basket chambers and prevents fluid bypass. An easy-to-turn handle operates the cartridge and diverts the system flow from one chamber to the other - the flow in the pipeline is never shut off.

When a strainer basket needs to be cleaned, the lever handle is turned to take it out of service and to divert the flow through the other chamber. The position of the handle clearly indicates at all times which chamber is in service.

No special tools are needed to access the strainer basket for cleaning. The chamber is first drained and then the cover is lifted and swung clear of the chamber opening. The dynamic diverter cartridge seals prevent fluid bypass into the out-of-service chamber - making for easy, hassle-free strainer basket servicing.



Should the diverter valve require service, it slides right out the top of the strainer body.



Standard body vent on top of strainer makes venting quick and easy.

	Sure Fl	Sizes 3/4" to 4")				
Body and Cartridge	Connections		Sizes	Pating	Seat/	Diverter
Material	Connections	Inches	Prefix	Rating	Seals	Balls
Cast Iron (CI)	Threaded (T)	3/4, 1, 1 1/4, 1 1/2, 2, 2 1/2	0075, 0100, 0125, 0150, 0200, 0250	ASME CL.125		
Cast IIOII (CI)	Flanged (F)	1, 1 1/4, 1 1/2, 2, 2 1/2, 3, 4	0100, 0125, 0150, 0200, 0250, 0300, 0400	200 psig @ 150 °F	Teflon/	Stainless Steel
Bronze (BZ)	Threaded (T)	3/4, 1, 1 1/4, 1 1/2, 2, 2 1/2	0075, 0100, 0125, 0150, 0200, 0250	ASME CL.150	Buna N*	
Carbon Steel (CS) Stainless Steel (SS)	Flanged (F)	1, 1 1/4, 1 1/2, 2, 2 1/2, 3, 4	0100, 0125, 0150, 0200, 0250, 0300, 0400	200 psig @ 150 °F		

Ordering Information Example · Include full description

0400	D125CIF	156
<u>(Prefix)</u>	Number	Opening
Size	Model	Screen
-xampic . me	iuuc iun ucscription	1

4" Flanged Duplex Strainer, Cast Iron, Class 125 ASME Flanges, 5/32" Perf Screen



Toll Free: 1-800-263-8251 Toll Free Fax: 1-800-876-1164 International: 1-905-335-1350 International Fax: 1-905-332-4993 Email: info@sureflowequipment.com www.sureflowequipment.com





Viton[®] standard for stainless steel.

Notes:

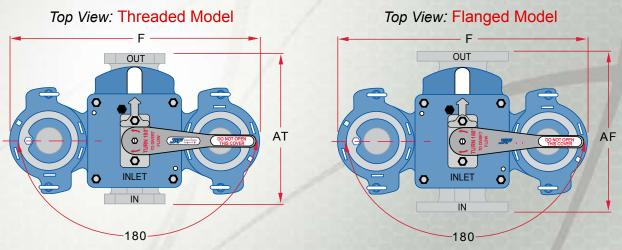
Manufacturer reserves the right to modify dimensions, materials, or design. Please contact Sure Flow Equipment Inc. for certifications.



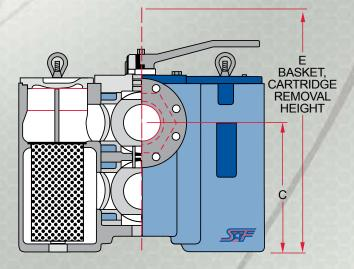








Front View: Flanged and Threaded Models



Dimensional Data (Inches)

0	Size		Shipping Weight (lbs.)									
51.	Ze	AF	AF AT	С	Е	F	Cast Iron		Bronze		Carbon & SS	
Inches	Prefix						Flanged	Threaded	Flanged	Threaded	Flanged	Threaded
3/4	0075	-	5 1/2	5	13 3/8	10 1/2	-	45	-	56	-	52
1	0100	6 7/8	5 1/2	5	13 3/8	10 1/2	52	45	65	56	65	52
1 1/4	0125	6 7/8	7 1/2	6 13/16	17	13 1/4	-	90	-	115	-	110
1 1/2	0150	9 3/8	7 1/2	6 13/16	17	13 1/4	109	90	130	115	120	110
2	0200	10 5/8	10	8 3/8	21 3/4	17 3/8	190	180	230	220	210	195
2 1/2	0250	10 3/4	10	8 3/8	21 3/4	17 3/8	210	180	260	220	235	195
3	0300	13 1/2	-	8 7/8	26 1/2	22 3/4	340	-	380	-	460	-
4	0400	16	-	13 1/4	33	24 3/4	430	-	535	-	460	-

1/4" NPT cover vent taps are standard on all strainers.

1/4" NPT basket well drain connectors are standard on all strainer sizes.

Dimensions and weights are for reference only. Please contact Sure Flow Equipment Inc. for certified drawings.





Cast Iron, Cast Steel and Cast 316SS, Cast Bronze Flanged (F) • Sizes 5", 6", 8"

Type DF125CI Cast Iron; DF150CS Cast Steel; DF150SS Cast 316SS; DF150BZ Cast Bronze

The Sure Flow Duplex Strainer is a simple, economical, and trouble free design that has been time tested in applications around the world over many years. This type of strainer is actually a high quality, pressure rated plug valve with integral straining baskets.

Switching the flow from one basket to the other is accomplished by moving the operating handle through a 90 degree arc. The design is such that it is impossible for this operation to stop the flow because of the unique port design in the diverter plug. The entire switching operation takes less than 30 seconds. No tools are needed. The plug is automatically positioned each time in exactly the right spot by integral stops.



Before operating the handle a manual, integral lifting jack, built into the strainer is used to lift the diverter plug off of its seat. After the switching operation the lifting jack is used to reseat the plug. The lifting jack is specially designed to lift and seat the plug easily, even under high pressures. A built-in stop limits the distance the diverter plug can be raised. This minimizes the possibility of material bypassing

the plug while it is rotated. It also prevents debris from building up under the plug and making it difficult to reseat.

Other important features of the Sure Flow Duplex Basket Strainers design include quick opening, swing away yoke design covers. No tools are required to remove the covers for quick and easy access to the strainer baskets, and they go back on just as fast as they came off.

Draining of the basket chambers is simplified with the standard NPT drain taps. All sizes are provided with mounting legs to bolt the strainer to the floor for a rock solid installation.

The Sure Flow Duplex Basket Strainer is your best choice for most applications. Its rugged design and ease of operation have made it the duplex strainer of choice around the world in hundreds of different industries.

	Sure Fl	Sure Flow Duplex Strainer Selection Table (Sizes 5", 6", 8")						
	Body Material	Connections	S	Sizes	Plug Material	Seals	Rating	
	Bouy Materia	CONNECTIONS	Inches	Prefix	Flug Material	Seals	Nating	
1	Iron (CI)	Flanged CL.125	5, 6, 8	0500, 0600, 0800	Iron (CI) or		200 psig	
	Bronze (BZ)	Flanged CL.150	5, 6, 8	0500, 0600, 0800	Bronze (BZ)	Buna N	@ 100 °F 5" and 6" sizes	
	Carbon Steel (CS)	Flanged CL.150	6, 8	0600, 0800	Bronze (BZ) or Stainless Steel (SS)		150 psig @ 100 °F	
	Stainless Steel (SS)	Flanged CL.150	6, 8	0600, 0800	Stainless Steel (SS)	Viton®	8" size	

Cv Factors*				
Value				
300				
420				
900				

* For water with clean perforated basket.

• For Liquid Service • 5/32" SS perf basket standard for all sizes.

Ordering Information Example: Include full description

Size (Prefix) 0600

Model <u>Number</u> DF125CI

Sure flow

Equipment Inc.

Opening 156

Screen

Notes:

Manufacturer reserves the right to modify dimensions, materials, or design. Please contact Sure Flow Equipment Inc. for certifications.

6" Flanged Duplex Strainer, Cast Iron, Class 125 ASME Flanges, 5/32" Perf Screen





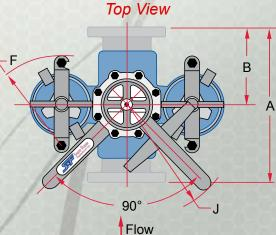
- Ductile iron construction
- ▲ Basket perforations from 1/32" to 1/2"
- Basket mesh from 10 to 400
- Monel baskets
- ▲ Viton[®], PTFE, or EPDM seals
- Vent valves

Options

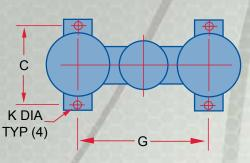
- Drain valves
- ▲ 1/4" NPT taps
- Magnetic basket inserts
- Pressure differential gauge and switch connections
- Steam jacket

	Dimensional Data (Inches)															
S	Size											Ş	Shipping Weight (lbs.)			
Inches	Prefix	A	В	С	D	E	F	G	Η	J	K	L	Cast Iron	Bronze	Carbon Steel	Stainless Steel
5	0500	18 3/8	9	9 3/4	33 1/4	14 3/4	10 1/4	17 3/16	3/8	19 3/4	9/16	41	463	473	-	-
6	0600	22	12 7/8	12 1/2	36 1/4	19 1/2	11 3/4	20 3/4	3/8	19 3/4	5/8	42	575	699	690	738
8	0800	25	14	17	50 5/8	23 1/16	-	30 3/4	1/2	28	15/16	56	1725	2070	1851	1920

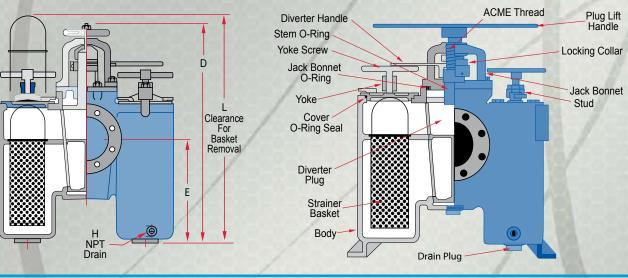
Dimensions and weights are for reference only. Please contact Sure Flow Equipment Inc. for certified drawings.



Mounting Layout



Front View: Flanged - 5" to 8"





Sure flow

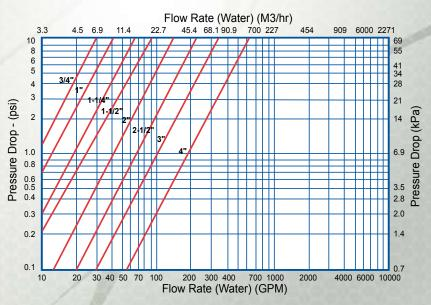
Equipment Inc.



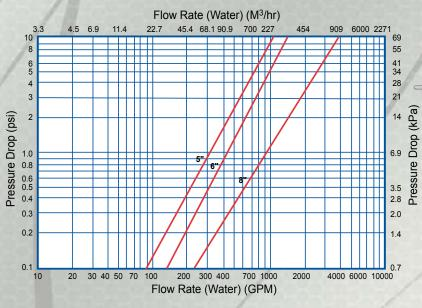
Flow Rate Vs. Pressure Drop (Clean Screen)

These curves are for clean baskets, without mesh liners - and with WATER flowing through the strainer. For mesh-lined baskets and/or other fluids, you must first compute a correction factor.

Model D125 and D150 Duplex - 3/4" Through 4"



Model DF125 and DF150 Duplex - 5" Through 8"





Pressure drop curves are based on water flow with standard screens. For other fluids and/or screen openings, the figure shall be multiplied by the following correction factors. These charts are for theoretical calculations **ONLY**.

Please contact our office with your exact specifications and you will be provided with factory calculations.





ASME Section VIII, Div 1, Current Edition: U and UM CODE STAMP Available THE WEB AUTOMATIC SELF-CLEANING STRAINERS

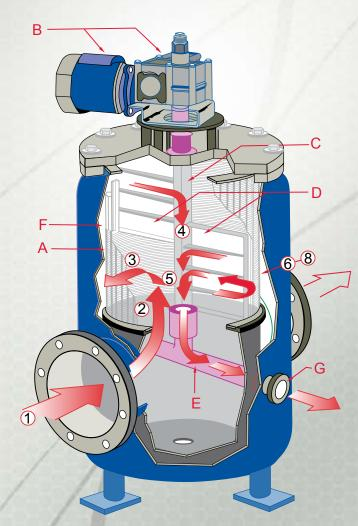
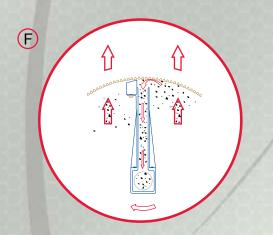


Figure 1 - Cut-away of Web showing fluid flow during operation



Port/straining element interface during backwashing cycle.



The Web

The Web, Motorized, Automatic, Self-Cleaning Strainer, provides continuous debris removal from fluid piping systems that demand full time uninterrupted flow.

The Web is particularly effective in fluid applications where unattended service, high solids loading and/or uninterrupted flow requirements deem a basket strainer and its attendant maintenance problems impractical.

Any of the Model SFA Strainers, applied correctly, will prove efficient and cost effective compared to simplex/duplex strainers or other automatic straining systems.

Sequence of Operation

- 1. Debris laden fluid enters through inlet to inner chamber. (Fig. 1)
- 2. Dirty fluid flows upward and outward through the strainer element (A).
- Debris is retained on the flat face of the strainer element, while strained fluid continues to outer chamber and exits through strainer outlet. (See inset)
- 4. During backwash or cleaning cycle, the motor/ gear reducer (B) is engaged and drives the hollow drive shaft (C) and hollow port (D) around the inner circumference of the strainer element.
- 5. The backwash assembly C, D, and E are opened to atmospheric pressure by opening the backwash control valve (not shown).
- Flow reversal occurs at the port/straining element (F) interface because of the pressure differential described in 5. (See Inset)
- 7. Debris is effectively vacuumed from the full length of the straining element by a vigorous reverse fluid flow and into the hollow port; down the hollow drive shaft and out the backwash outlet (G).
- 8. The hollow port continues to sweep the full length of the strainer element until the cleaning cycle has ended.
- 9. The strainer will provide continuous uninterrupted fluid flow during the cleaning operation.
- 10. The cleaning cycle can be set for continuous or intermittent backwash.



ASME Section VIII, Div 1, Current Edition: U and UM CODE STAMP Available THE WEB AUTOMATIC SELF-CLEANING STRAINERS



Application

The Web is part of a line of Motorized, Automatic Self-Cleaning Strainers. The Web allows for continuous uninterrupted and unattended debris removal

The Web's unique strainer element design permits installation in virtually any piping system operating at a positive pressure.

The Web can operate through a wide range of operating pressures (5 psig minimum) and solids loading with effective debris removal and backwashing across the entire pressure range. Additionally, only one drain/ backwash connection is required for installation, effectively eliminating the expense of a separate backwash pressure connection.

Strainers are used to protect equipment such as valves, pumps, meters, heat exchangers or spray nozzles, as well as in-feed water and process water applications or virtually any similar application.

The Web Model SFA Automatic Self-Cleaning Strainers are fabricated in pipe sizes ranging from 1" to 48" to suit most application requirements.

Proven Features Include:

- Patented rugged screen and mechanical assist backwash mechanism extends useful service life.
- Unique clog-resistant straining element reduces maintenance downtime.
- Unique adjustable accelerator plate aids cleaning in difficult applications.
- All internal replacement parts supplied in corrosion resistant material.
- Efficient new design reduces maintenance requirements; requires fewer parts.
- Flats for manual operation in case of power failure.
- Low rpm backwash mechanism provides more efficient cleaning, less wear of internals.

Sure flow

Equipment Inc.

ST

Figure 2 - Wedge Wire Straining Element Cross-Section

Straining Element

The Webs feature a revolutionary reverse rolled wedge-wire straining element (Fig. 2) that is extremely rugged and more clog-resistant than conventional strainer elements that use perforated plate or wire mesh screens.

This proven state-of-the-art straining media is fabricated by wrapping vertical rods with wedge shaped profile wire. Each intersection of rod and wire is welded to produce an extremely rugged one-piece element. This forms a continuous slot that allows only two point contact with debris particles to reduce clogging.

The wedge shaped profile wire reduces the possibility of retaining debris smaller than the screen opening which historically has been the cause of premature clogging or failure of competitive screen designs.

Advantages of Wedge Wire Straining Element

- Maximum effective flow area and maximum operating efficiency are maintained throughout service life.
- Maintenance costs are reduced drastically due to reduced clogging and stapling of fibrous material.
- Long-lived straining element provides reduced operating costs over entire service life.
- Rigid element prevents flexing which can cause premature element failure.
- Efficient, effective debris collection at media/screen interface.



STRAINING ELEMENT SELECTION/MODEL INFORMATION



Figure 3 - Wedge-Wire Straining Elements

Straining Element Selection

The Model SFA Straining Element (Fig. 3) is an extremely rugged, single-piece unit available in a variety of standard and custom openings and materials.

Screen opening should be selected based on the amount of protection necessary, and not on the smallest opening available. By specifying a smaller opening than needed, more debris will be retained and subsequently result in longer cleaning durations and increased backwash fluid loss. Also, smaller than necessary screen openings will reduce open screen area and increase pressure loss.

The screen opening should be approximately one-third (1/3) to one half (1/2) the largest size particle that can safely pass downstream. Example: A strainer protecting spray nozzles with a 1/16" orifice would be supplied with a 1/32" screen opening.

Sure flow

Equipment Inc.

Straining Element Selection Guide

		Standard		
Slot Opening (inches)	Fraction Equivalent inches (mm)	Mesh Equivalent	Micron Equivalent	% Open Area
0.003	(0.08)	200	75	9
0.006	(0.15)	100	149	16.5
0.010	(0.25)	50	250	17.5
0.015	1/64 (0.4)	40	385	24
0.020	(0.5)	35	500	30
0.032	1/32 (0.8)	20	795	40
0.062	1/16 (1.6)	10	1590	51
0.125	1/8 (3.2)	6	3205	67
0.187	3/16 (4.8)	4	4795	72
0.250	1/4 (6.4)	3	6410	78

Other slot openings are available upon request.

Standard screen material is 304 Stainless Steel. 316 Stainless Steel, 316L Stainless Steel, Monel and other materials are available upon request.

	The WEB Base Unit		The WEB With Spyder-Clean					
Model	Body Material	Size Range	Model	Body Material	Size Range			
SFA10	Cast Iron	2" - 10"	SFA11	Cast Iron	2" - 10"			
SFA20	Carbon Steel	1" - 10"	SFA31	Carbon Steel	1 1/2" - 36"			
SFA30	Carbon Steel	10" - 36"	1		To BACOCO			

Model Information





ASME Section VIII, Div 1, Current Edition: U and UM CODE STAMP Available THE SPYDER-CLEAN ADVANTAGE

The Spyder-Clean

The Spyder-Clean is part of a line of Motorized, Automatic Self-Cleaning Strainers. The Spyder-Clean provides continuous uninterrupted and unattended debris removal making it ideal for fluid piping systems which demand added cleaning abilities. It is very effective in system applications where operating pressure is low (under 5 psig) or where the debris is difficult to remove. Like all our Automatic Strainers, the Model SFA11 and SFA31 Strainers provide unattended service. The addition of external backwash on the Model SFA11 and SFA31 results in superior self-cleaning attributes compared to other automatic strainers.

Application

The Spyder-Clean's unique backwash system permits installation in a broad range of applications. It is well suited for applications with a relatively low pressure as well as those with a very high pressure and from coarse, easily removed debris to fine, sticky debris.

In a low pressure mode (such as on the suction side of a pumping system), the Spyder-Clean system is mounted on the leading edge of the strainer backwash arm. External fluid is directed at an incident angle over the inside surface of the straining element through the high pressure nozzle assembly. The high velocity of this spray assists in cleaning of the wedge-wire straining element. **External source backwash pressure must be a minimum of 30 psi over operating pressure.**

Spyder-Clean Strainers are used to protect equipment such as pumps, motors, heat exchangers or spray nozzles They are also useful in process applications such as cooling towers or virtually any similar application.

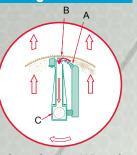
The Model SFA31 Spyder-Clean Self-Cleaning Strainer is fabricated in pipe sizes ranging from 1" through 36" enabling it to suit the requirements of many applications. The Spyder-Clean system is an economical choice that can be easily retrofitted to any Sure Flow Equipment Self-Cleaning Strainer (size 6" and larger) currently in service.

The Unique Spyder-Clean Advantage

The external source of backwash fluid is introduced by opening the control valve (not shown) connecting the spray nozzles (A) at the leading edge (B) of the backwash assembly.

A "Jet" spray action occurs at the straining element inside surface (see insert) in addition to the flow reversal at the port/straining element interface.

Debris is effectively removed from the full-length of the straining element by a vigorous "Spyder-Clean" fluid flow into the hollow port, down the hollow drive shaft and out the backwash outlet.



Cross-Sectional View of Port/Straining Element During Backwash Cycle



The innovative internals of the Spyder-Clean showing ease of maintenance.

Proven Features Include

- A unique patented spray assisted/ mechanical backwash mechanism for extended service life.
- A clog-resistant straining element (wedge-wire configuration) to reduce maintenance downtime and operator assisted attention.
- All internal replacement parts supplied in corrosion resistant materials (special material available on request).
- An efficient, effective cleaning mechanism which reduces annual maintenance, requiring fewer parts.
- A low rpm backwash cycle provides more efficient cleaning, less wear (no contact between rotating parts) and longer duty cycle on motors and speed reducers.
- Any existing Sure Flow Equipment Self-Cleaning Strainer (6" and up) can be converted to Spyder-Clean.

The WEB c/w The Spyder-Clean Model SFA31 Automatic Self-Cleaning Strainer Typical Backwash Flow and External Source Requirement											
Strainer Size 1", 1-1/2" 4" 6" 8" 10/12" 14/16" 18/20" 24" 30" 36"											
Backwash Line Size	1"	1"	1-1/2"	1-1/2"	2"	3"	3"	4"	4"	6"	
Backwash Flow in GPM	8-12	15-20	30-40	60-75	110-150	170-210	250-310	400-490	550-700	750-900	
External Backwash Source GPM 10-15 10-15 10-15 25-35 40-50 50-60 60-70 85-95 115-125											
External Line Size	3/4"	3/4"	3/4"	1"	1"	1"	1-1/4"	1-1/2"	1-1/2"	2"	



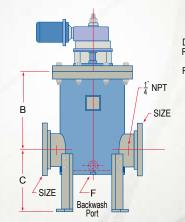
Sure flow

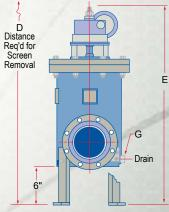


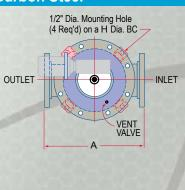
ASME Section VIII, Div 1, Current Edition: U and UM CODE STAMP Available SPECIFICATIONS / DIMENSIONS / WEIGHTS

Model SFA20 & SFA31

1" - 10" Carbon Steel







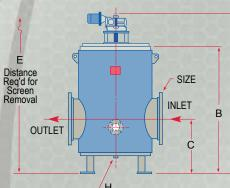
Model No.	Size	А	В	С	D	E	F	G	Н	Approx	. Wts. (Lt	os.)	Motor
woder No.	(in)	(in)	(in)	(in)	(in) (in)	(in)	(in)	(in)	(in)	Dry	Wet	Cov.	H.P.
0100-SFA20	1-150	16 1/2	14 1/4	10	59	36 1/2	1 NPT	1 NPT	11 7/8	295	440	130	1/4
0150-SFA20	1 1/2-150	16 1/2	14 1/4	10	59	36 1/2	1 NPT	1 NPT	11 7/8	300	445	130	1/4
0200-SFA20	2-150	16 1/2	14 1/4	10	59	36 1/2	1 NPT	1 NPT	11 7/8	305	450	130	1/4
0250-SFA20	2 1/2-150	16 1/2	14 1/4	10	59	36 1/2	1 NPT	1 NPT	11 7/8	310	455	130	1/4
0300-SFA20	3-150	16 1/2	14 1/4	10	59	36 1/2	1 NPT	1 NPT	11 7/8	315	460	130	1/4
0400-SFA20	4-150	16 1/2	14 1/4	10	59	36 1/2	1 NPT	1 NPT	11 7/8	325	470	130	1/4
0600-SFA20/31	6-150	20	15 5/8	11	65	38	1 1/2 NPT	1 NPT	16	560	750	170	1/4
0800-SFA20/31	8-150	28	18	16	74	46 1/2	1 1/2 NPT	1 NPT	21 1/4	825	1065	180	1/4
1000-SFA20/31	10-150	28	18	16	74	46 1/2	1 1/2 NPT	1 NPT	21 1/4	840	1080	180	1/4

Threaded (NPT) Inlet/Outlet connections available.

Model SFA30 & SFA31

10" - 20" Carbo

Carbon Steel



G Size Backwash Connection 45

eel	
<u>_</u> /	VENT
	-
45	

H NPT Drain / Blowoff

Sure flow

Equipment Inc.

7" Dia.	
	Dia. B.C.

F

Model No.	Size	A	В	С	D	Е	F	G (in)	H (ip) (i	l (in)	J	Appro	ox. Wts.	(Lbs.)	Motor
woder no.	(in)	(in)	(in)	(in)	(in)	(in)	(in)	(in)	(in)	(in)	(in)	Dry	Wet	Cov.	H.P.
1000-SFA30/31	10-150	36	43	17 1/2	14 1/2	75	55 1/2	2 NPT	1 1/2 NPT	26	14 3/4	1595	2245	285	1/4
1200-SFA30/31	12-150	36	43	17 1/2	14 1/2	75	55 1/2	2 NPT	1 1/2 NPT	26	14 3/4	1650	2305	285	1/4
1400-SFA30/31	14-150	44	51 1/2	19 1/2	15 1/2	94	69	3-150	1 1/2 NPT	32	21 3/4	2525	3800	510	1/4
1600-SFA30/31	16-150	44	51 1/2	19 1/2	15 1/2	94	69	3-150	1 1/2 NPT	32	21 3/4	2620	3895	510	1/4
1800-SFA30/31	18-150	48	66	24	20 7/8	113	87	3-150	2 NPT	38	25 1/4	3225	5470	700	1/4
2000-SFA30/31	20-150	48	66	24	20 7/8	113	87	3-150	2 NPT	38	25 1/4	3295	5545	700	1/4

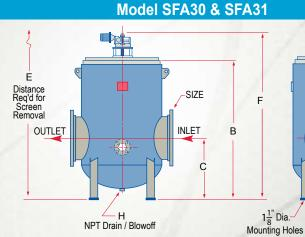
Dimensions subject to change without notice. Contact factory for certified drawings.

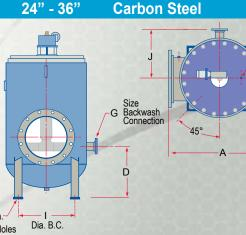




ASME Section VIII, Div 1, Current Edition: U and UM CODE STAMP Available

SPECIFICATIONS / DIMENSIONS / WEIGHTS





VENT

Model No.	Size	А	В	С	D	E	F	G	Н	1	J	Appr	ox. Wts. (I	_bs.)	Motor
Model No.	(in)	(in)	(in)	(in)	(in)	(in)	(in)	(in)	(in)	(in)	(in)	Dry	Wet	Cov.	H.P.
2400-SFA30/31	24-150	56	77	33	28	122	98	4-150	2 NPT	44	28	4,500	8,475	610	1/3
3000-SFA30/31	30-150	66	94	39	34 1/4	150	115	4-150	2 NPT	54	33	6,525	13,625	1,275	1/3
3600-SFA30/31	36-150	86	120	48	40 1/2	210	132	6-150	2 NPT	72	43	12,050	26,975	1,650	1/2

Larger sizes available upon request. Dimensions subject to change without notice. Contact factory for certified drawings.

Typical Backwash Flow Requirement										
Model SFA10 / SFA20 (1" - 8") Model SFA30 (10" - 36")										
Strainer Size	ainer Size 1", 1-1/2" 2" or 3" 4" 6" 8" 10/12" 14/16" 18/20" 24" 30" 36"									36"
Backwash Line Size	Backwash Line Size 1" 1-1/2" 1-1/2" 2" 3" 3" 4" 4" 6"									6"
Backwash Flow in GPM 8-12 15-20 30-40 60-75 110-150 170-210 250-310 400-490 550-700 750-900										

Flow Rate Vs. Pressure Drop (Clean Screen)

Model SFA30 & SFA31 Model SFA20 200,000 6,000 10 48' 5.000 42" 100,000 90,000 80,000 4,000 36' 70,000 3,000 60,000 30' 50.000 2,000 24' 40,000 20 30,000 1,000 900 800 Flow Rate (Water) (GPM) Flow Rate (Water) (GPM) 3" 18' 700 600 20,000 16" 14" 2 1/2 500 10,000 9,000 8,000 12" 400 2" 7.000 10" 300 6,000 1 1/2 5,000 200 4,000 100 90 80 3,000 70 2 000 60 50 1,000 900 800 40 700 600 .6 .7 .8.91 .2 .5 4 5 6 7 8910 .2 .3 .6 .7 .8.91 4 5 6 7 8910 Pressure Drop (psi) - 10"-48" Pressure Drop (psi) - 2"-10" with 1/32" or larger screen opening with 1/32" or larger screen opening

NOTE: These charts are for theoretical calculations <u>ONLY</u>. Please contact our office with your exact specifications and you will be provided with factory calculations.





SPECIFICATIONS AND OPTIONS

Typical Strainer Specifications

The strainer shall be Model SFA20/SFA30/ SFA31 Self-Cleaning, Motorized Type. (Fig. 4)

The body and cover shall be fabricated (carbon steel), designed, manufactured and tested generally to ASME Section VIII Standards, using qualified ASME Section IX welders.

Housing to be suitable for a design pressure of 150 psig. Inlet and outlet connections shall be flanged and conform to ASME B16.5 standards. The strainer shall have a single backwash connection and drain connections. Unit to be complete with factory supplied steel support legs for bolting to concrete or steel base.

Strainer shall be ______ size capable of handling ______ gpm of fluid at a _____psig pressure loss with clean straining elements.

The straining element will be manufactured from corrosion resistant (304 Stainless Steel) reverse rolled slotted wedge wire screen designed with

inch openings. The wide or flat cross section of the wedge wire shall face the direction of flow providing for a continuous smooth flat surface to trap debris. The straining media shall be free of pockets, tubes, collector bars, etc. that accumulate and trap debris permanently.

All internal parts will be of corrosion resistant (304 Stainless Steel). The strainer shall be provided with drive shaft and hollow port assembly fitted with all necessary bearings and seals.

The drive arm and hollow port assembly including the adjustable accelerator plate will be free running at a maximum speed of two (2) rpm and not contact with screen surface. Port assembly shall be factory and field adjustable for positive effective cleaning and shear capability.

Note: Sizes 1" through 16" have (1) backwash hollow port. Sizes 18" and up will have (2) backwash hollow ports.

Drive shaft will be supported at the top with roller bearings located in a double reduction gear reducer and at the bottom with a water lubricated guide bearing.

The gear reducer shall be driven by a

hp, Ph, 50/60 Hz, TEFC motor.

Sure flow

Equipment Inc.

٧.



Fig. 4

Strainer Options Available

Cover Lift Assemblies -	Recommended for remote locations.
ASME -	ASME Section VIII, Division 1. 10 CFR 50 Appendix B. ASME Section II, Class 3.
Materials of Construction -	Consult factory for stainless steel, copper, nickel, monel, or other requirements.
Control Package -	Control Panel with Nema 4 Enclosure, Backwash Valve with Electric Operator, Single Element Differential Pressure Switch.
Design -	High Pressure applications - Consult factory.
Spyder-Clean	-Low Pressure and Special Application.
Skid Packages -	All equipment desired, including strainers, valves, controls, wiring, piping and skids may be combined as a complete, custom package. Size of the project has no limitation.





ASME Section VIII, Div 1, Current Edition: U and UM CODE STAMP Available THE WEB AUTOMATIC CAST SELF-CLEANING STRAINERS

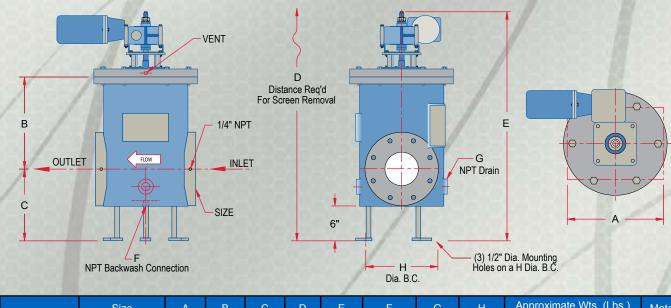


Engineered for Excellence

Sure Flow Equipment places priority on designing products that are both high in quality and that serve to be an economical choice. These principles were kept in mind when creating the Model SFA10 Automatic Cast Self-Cleaning Strainer. This model is an example of Sure Flow Equipment's commitment to meet our customers' constantly evolving requirements.

Quality

Automatic Self-Cleaning Strainers continue to be meticulously manufactured in order to meet the highest level of quality possible. The Model SFA10 Automatic Self-Cleaning Strainer coheres with Sure Flow Equipment's objective of providing consistent and trouble free service. This strainer model is designed and constructed in compliance with ANSI and ASME Section VIII, Division 1. The ASME Code "U" Stamp is also available on these models.



Model SFA10 & SFA11	2″ - 10″	Cast Iron

Model No.	Size (in)	A (in)	B (in)	C (in)	D (in)	E (in)	F (in)	G (in)	H (in)	Approximate Wts. (Lbs.)			Motor
										Dry	Wet	Cover	H.P.
0200-SFA10/11	2-125/150FF	23 7/8	14	10 1/2	60	37	1 NPT	1 NPT	13 1/4	370	520	130	1/4
0250-SFA10/11	2 1/2-125/150FF	23 7/8	14	10 1/2	60	37	1 NPT	1 NPT	13 1/4	375	530	130	1/4
0300-SFA10/11	3-125/150FF	23 7/8	14	10 1/2	60	37	1 NPT	1 NPT	13 1/4	380	540	130	1/4
0400-SFA10/11	4-125/150FF	11 7/8	14	10 1/2	60	37	1 NPT	1 NPT	13 1/4	300	425	130	1/4
0600-SFA10/11	6-125/150FF	15 7/8	15 7/8	11 1/2	62	39	1 1/2 NPT	1 NPT	16 1/4	590	690	170	1/4
0800-SFA10/11	8-125/150FF	32 5/8	20 3/4	14	75	47 1/2	1 1/2 NPT	1 NPT	21 1/4	1160	1435	180	1/4
1000-SFA10/11	10-125/150FF	20 5/8	20 3/4	14	75	47 1/2	1 1/2 NPT	1 NPT	21 1/4	875	1120	180	1/4

Dimensions subject to change without notice. Contact factory for certified drawings.





SEQUENCE CONTROLLERS

Design and Construction

The Sequence Controller has been designed with the customers' specific requirements in mind. The Sequence Controller provides an effective automatic backwashing cycle with minimal water loss.

The Sequence Controller has been constructed with state-of-the-art industrial components. This allows for the replacement of individual components without having to replace an entire circuit board. The components are more durable and reliable and adjustments can be made with ease.

Standard Features

- Enclosure Nema 4
- Adjustable Cycle Timer
- **Off-delay Timer**
- Motor Starters with Auxiliary Contact and Overload Relay
- Selector Switch
- Indicating Lights
- **Fuses**
- **Terminal Block**

Modes of Operation

The Sequence Controller provides two modes of operation; intermittent and continuous. By turning the selector switch, the mode of operation can be selected.

Automatic Intermittent Position

With the selector in the "Auto" position, the drive motor will start and the backwash valve opens as determined by the adjustable cycle timer or by the differential pressure switch.

The differential pressure switch is normally factory set at 1 - 1-1/2 psig over the anticipated clean pressure drop. Should a high differential pressure occur during the timed off period, the differential pressure switch will override the cycle timer and start or continue the backwash until the differential pressure is satisfied.

After the differential pressure has been satisfied, the strainer will continue to backwash for an additional 60 seconds (time delay relay).

The automatic self-cleaning strainer would start a backwash cycle based on the timed sequence selected on the adjustable cycle timer. The timed sequence should be determined by each installation and the conditions experienced. The adjustable cycle timer can be programmed from 15 minutes to a 10-hour cycle (off) and for 1 to 10 minutes duration (on). Adjustments can be made as conditions warrant. The default factory settings for timers are 2 hours OFF and 2 minutes ON.

Sure flow



Continuous Operation

Continuous mode can be achieved by moving the selector switch to the "Manual" position. In continuous mode the backwash valve will be open and the drive motor will be running resulting in continuous backwash. This mode of operation may be necessary if the installation experiences high solid loadings.

In either intermittent of continuous mode of operation the backwash assembly is specifically designed to rotate at 2 rpm to allow for effective backwashing in less time. This decreases the amount of backwash water that is lost

Standard Control Package

The Sequence Controller Control Package consists of:

- Control Panel with Nema 4 Enclosure
- Backwash Valve with Electric Operator
- Single Element Differential Pressure Switch •

Options

- 230V, 380V, 460V, 575V
- 50 or 60 hertz
- **Dual Element Differential Pressure Switch** •
- Nema 4X (Fibreglass or Stainless Steel), Nema 7 or 9 (Explosion Proof), Nema 12, Nema 3 Enclosures
- Circuit Breakers, Disconnect Switch, Transformer
- **Reset Buttons**
- Alarms
- PLC Interface and/or Pump Interlock
- Extra Contact and Relays
- · Backwash Valve can be supplied with Pneumatic Operator
- Backwash Valve available in numerous materials •
- Differential Pressure Switches available with Mercury, Snap Action, Diaphragm or Piston Contacts.

Codes / Standards

The Sequence Controller can be manufactured to UL Listings, CSA, JIC, NEMA Standards.





www.sureflowequipment.com

Sure Flow Equipment Inc. - Limited Warranty

All products are warranted to be free of defects in material and workmanship for a period of one year from the date of shipment, subject to below. All custom products are not subject to return, credit or refund. If the purchaser believes a product to be defective, the purchaser shall:

(a) Notify the manufacturer within ten(10) days after receipt of merchandise, state the alleged defect and request permission to return the product. Merchandise will not be accepted for return without a "Return Code" clearly marked on the outside of the package. Contact the office to obtain a return code. Merchandise will not be accepted for return or credit later than six (6) months after invoicing.

(b) If permission is given, return the product with the transportation prepaid. Collect shipments will not be accepted. Goods must be returned prepaid.

If a shipment is received in a damaged or deficient condition, a claim must be filed with the delivering carrier and noted on the freight bill before you accept the merchandise. All other claims must be made in writing and received by Sure Flow Equipment Inc. within ten (10) days after receipt of merchandise.

If the product is accepted for return and found to be defective, the manufacturer will, at its discretion, either repair or replace the product, F.O.B. factory, within 60 days of receipt, or issue credit for the purchase price.

Sure Flow Equipment Inc. shall not be liable for failure to deliver or delays in delivering occasioned by acts of God, war, labor difficulties, inability to obtain materials or any other causes whatsoever beyond our control. Other than to repair, replace or credit as described above, purchaser agrees that manufacturer shall not be liable for any loss, costs, expenses, or damages of any kind arising out of the product, its use, installation or replacements, labeling, instructions, information or technical data of any kind, description of product use, sample or model, warnings or lack of any of the foregoing.

NO OTHER WARRANTIES, WRITTEN OR ORAL, EXPRESS OR IMPLIED, INCLUDING THE WARRANTIES OF FITNESS FOR A PARTICULAR PURPOSE AND MERCHANTABILITY, ARE MADE OR AUTHORIZED. NO AFFIRMATION OF ACT, PROMISE, DESCRIPTION OF PRODUCT OR USE OR SAMPLE OR MODEL SHALL CREATE ANY WARRANTY FROM MANUFACTURER, UNLESS SIGNED BY THE PRESIDENT OF MANUFACTURER.

CANCELLATIONS:

Cancelled orders will be subject to a charge of at least 35%. Cancelled custom orders will be subject to a charge of 100% of quoted price.

MINIMUM BILLING: \$100.00 NET

SPECIAL DOCUMENTATION: A charge will apply for non-standard, special documentation requests such as Material Test Reports (MTR's) and Certificates of Conformance (COC's).

Product shipping weights are approximate and subject to variances depending on packaging methods/requirements.



5010 North Service Rd. Burlington, ON L7L 5R5 Tel: 905-335-1350 Fax: 905-332-4993



P.O. Box 321 Tonawanda, NY 14151-0321 Tel: 1-800-263-8251 Toll Free Fax: 1-800-876-1164

Email: Web Site: info@sureflowequipment.com www.sureflowequipment.com

